# craster

2023 COLLECTION



## Intelligent Design Exceptional Experiences

Craster's mission is to create beautiful, intelligently-designed products that surprise and delight, enabling hotels, restaurants and event spaces to deliver exceptional customer experiences in the current dynamic hospitality environment.

"This year Craster celebrates 30 years of service and creativity.

I want to thank our clients and partners, longstanding and new, for their collaboration. It has been my great pleasure to work alongside our truly talented hospitality clients, manufacturing partners and our exceptional team.

Our shared purpose is to create beautiful, intelligent systems-led solutions that enable the world's best hospitality brands to deliver exceptional and authentic guest stays.

Quality of experience has always been the currency of hospitality. As the world reopens and a new optimism in the future takes hold of our industry, people value meaningful, memorable moments in their travel.

This year, we are delighted to unveil Fare, our latest flexible modular trolley system. Fare brings a lightness and dexterity to the tool kit of front of house theatre. It integrates beautifully with and extends the reach of our modular Flow buffet system, dramatically increasing the scope of options to create and curate customised experiences.

This is Craster's 30th collection. It is a representation of who we are and a commitment to you in the next chapter of hospitality."

- Alex Craster

### Food & Beverage

BUFFET		TABL	E TOP	IN-R	IN-ROOM DINING	
6	Flow	88	Boards	102	Trays	
40	Fare	96	Pots	105	Folding Tray Table	
48	Tilt	98	Shaker	106	Wave Tray	
64	Porcelain			107	Trolleys	
66	Alto					
72	Rustic					
76	Patisserie					
84	Olive Wood					

### **Conference & Events**

### **TABLES**

110 Line

126 Link

134 Rise

### **Bedroom**

144 Tea Service

46 Amenities Presentation

148 Luggage Racks

149 Shaker Bins and Storage

### **Design Studio**

152 Product Design

152 Space Curation

#### Key

<sup>•</sup> Denotes 'Gold' product: we aim to hold stock on all Gold products in our warehouses to cover regular orders of these popular products







Flow is a versatile, modular display system crafted around a gastronorm footprint, offering solutions for ambient, hot and cold cuisine presentation.

Flow consists of stackable trays, trolleys, stands, protective lids and liners and heating/cooling units available in white-washed or black lacquered ash, natural oak or natural walnut. Plinth tops are available in minimalist clear or smoked grey glass and luxurious white or grey marble. Frames come in stainless or black powdercoated steel.

The Flow Range's interchangeable and stackable components offer versatility to tailor your display and allow for efficient replenishment between front and back-of-house, with new innovations regularly being added. Each stackable tray is ideal as part of a large cuisine presentation or can be selected for hygienic, discrete single-serve, offering unprecedented sustainability across dining options.

atch the Video



6 / FOOD & BEVERAGE / BUFFET / FLOW

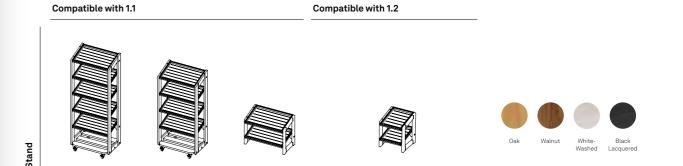
### How to create your buffet with Flow

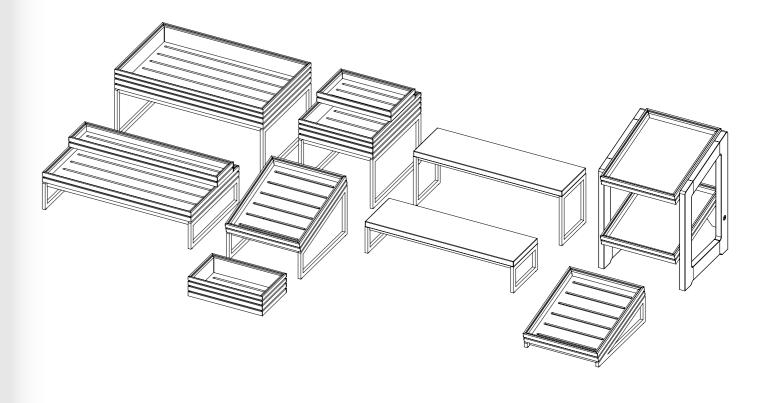
The Flow Range is crafted around a gastronorm footprint, enabling you to create a custom display.

To build a display, simply select a gastronorm size, a frame (flat or angled) and a top (deep or shallow trays or flat plinths). Heating and cooling units, label holders, sliding lids and lid liners allow for ambient, hot and cold services. Our Flow Range comes in four different colours including white-washed, black lacquered, natural oak or natural walnut.

Gas	tronorm sizes		Material			
	1.1	1.2	1.4	2.4	3.9	
	530 × 325 mm 20.8 × 12.7 in	325×265 mm 12.7×10.4 in	265×162 mm 10.4×6.3 in	530×162 mm 20.8×6.3 in	530×108 mm 20.8×4.2 in	
Tall Tray					J	Oak Walnut White-Black Washed Lacquered
Tray						Oak Walnut White- Washed Lacquered
Bread Boxes	000					Oak Walnut
Lids						Transparent PETG
Plinth						Oak Walnut White Grey Clear Black Marble Glass Glass
Flat Frame						Steel Powder-coated Black
Angled Frame						Steel Powder-coated Black
Heating Unit		1				Oak Walnut Black Lacquered
Cooling System						Oak Walnut White- Washed Lacquered

# Double Compatible with 1.1 Compatible with 1.1 Compatible with 1.1 Compatible with 1.1 Compatible with 1.1







FOOD & BEVERAGE / BUFFET / FLOW / 9 • Denotes 'Gold' product

### Flow Oak Trays

A classic material used worldwide, Craster is renowned for providing expertly-crafted, beautiful Flow trays using fine European oak. Designed for quick changeover, each Flow gastronorm tray can be easily transferred from back of house and incorporated into Flow stands and trolleys as part of a display, or used alone for single-serve.



#### Flow Tall Oak 1.1 Tray

BU\_FR006 •

Mat Oak, Oiled

Dim 530×325×75 mm 20.8×12.7×2.9 in

Note Compatible with all 1.1 products



### Flow Oak 1.1 Tray

BU\_FR001 •

Mat Oak, Oiled

Dim 530×325×40 mm 20.8×12.7×1.5 in

Note Compatible with all 1.1 products



### Flow Tall Oak 1.2 Tray

BU\_FR007 •

Mat Oak, Oiled Dim 325×265×75 mm

12.7×10.4×2.9 in

Note Compatible with all 1.2 products



#### Flow Oak 1.2 Tray

BU\_FR002 •

Mat Oak, Oiled

Dim 325×265×40 mm 12.7×10.4×1.5 in

Note Compatible with all 1.2 products



### Flow Tall Oak 1.4 Tray

BU\_FR008 •

Mat Oak, Oiled

Dim 265×162×75 mm 10.4×6.3×2.9 in



### Flow Oak 1.4 Tray

BU\_FR003 •

Mat Oak, Oiled

Dim 265×162×40 mm 10.4×6.3×1.5 in



### Flow Tall Oak 2.4 Tray

BU\_FR022

Mat Oak, Oiled

Dim 530×162×75 mm 20.8×6.3×2.9 in

Note Compatible with all 2.4 products



### Flow Oak 2.4 Tray

BU\_FR004 •

Mat Oak, Oiled

Dim 530×162×40 mm 20.8×6.3×1.5 in



### Flow Oak 3.9 Tray

BU\_FR005

Mat Oak, Oiled

Dim 530×108×40 mm  $20.8 \times 4.2 \times 1.5$  in



Note Compatible with all 2.4 products





FOOD & BEVERAGE / BUFFET / FLOW / 11 • Denotes 'Gold' product

### Flow Oak Plinths & Stands

Flow plinths and stands rendered in fine oak add to the flexibility of the Flow modular system.



### Flow Oak 1.1 Crumb Catcher

BU\_BR001 •

Mat Oak, Oiled

Dim 530×325×35 mm



#### Flow Oak 1.1 Plinth

BU\_FT0035

Mat Oak, Oiled

Dim 530×325×20 mm 20.8×12.7×0.7 in

MOQ 1

Note Compatible with all 1.1 products



#### Flow Oak 1.2 Plinth

BU\_FT0036

Mat Oak, Oiled

Dim 265×325×20 mm  $10.4 \times 12.8 \times 0.7$  in

Note Compatible with all 1.2 products



#### Flow Oak 2.4 Plinth

BU\_FT0037

Mat Oak, Oiled

Dim 530×162×20 mm  $20.8 \times 6.3 \times 0.7$  in

Note Compatible with all 2.4 products



### Flow Five-Tier Oak Stand

BU\_RS004

Dim 574 × 400 × 1459 mm 22.6 × 15.7 × 57.4 in

Note Includes 5×BU\_FR001 Trays Assembly required



### Flow Four-Tier Oak Stand

BU\_RS003

Mat Oak, Oiled

574×400×1197 mm 22.6×15.7×47.1 in

Note Includes 4× BU\_FR001 Trays



### Flow Oak 1.1 Two-Tier Stand

BU\_RS002 •

Mat Oak, Oiled

Dim 574×323×441 mm 22.6×12.7×17.4 in

Note Includes 2 × BU\_FR001 Trays Assembly required



### Flow Oak 1.2 Two-Tier Stand


BU\_RS001 •

Mat Oak, Oiled

Dim 309×323×441 mm 12.1×9.1×17.4 in

Note Includes 2×BU\_FR002 Trays Assembly required





FOOD & BEVERAGE / BUFFET / FLOW / 13 • Denotes 'Gold' product

### Flow Walnut Trays, Plinths & Stands

The sumptuous grain of North American walnut has been a hallmark of fine dining institutions for centuries.

Designed for quick changeover, each Flow gastronorm tray and plinth can be easily transferred from back of house and incorporated into Flow stands and trolleys as part of a display or used discretely for single-serve.



#### Flow Tall Walnut 1.1 Tray

BU\_FF014

Mat Walnut, Lacquered 530 × 325 × 75 mm 20.8 × 12.7 × 2.9 in

Note Compatible with all 1.1 products



#### Flow Walnut 1.1 Tray

BU\_FF011

Mat Walnut, Lacquered

530 × 325 × 40 mm 20.8 × 12.7 × 1.5 in

Note Compatible with all 1.1 products



#### Flow Tall Walnut 1.2 Tray

BU\_FF015 •

Mat Walnut, Lacquered

325×265×75 mm 12.7×10.4×2.9 in

Note Compatible with all 1.2 products



#### Flow Walnut 1.2 Tray

BU\_FF012

Mat Walnut, Lacquered

325 × 265 × 40 mm 12.7 × 10.4 × 1.5 in

Note Compatible with all 1.2 products



### Flow Tall Walnut 1.4 Tray

Mat Walnut, Lacquered

265×162×75 mm



#### Flow Walnut 1.4 Tray

BU\_FF013

Mat Walnut, Lacquered

Dim 265×162×40 mm



### Flow Walnut 2.4 Tray

BU\_FF016

Mat Walnut, Lacquered

530×162×40 mm

Note Compatible with all 2.4 products



### Flow Walnut 3.9 Tray

BU\_FF017

Mat Walnut, Lacquered

Dim 530×108×40 mm  $20.8 \times 4.2 \times 1.5$  in

**MOQ** 60



### Flow Walnut 1.1 Plinth

BU\_FT0030

Mat Walnut, Oiled 530 × 325 × 20 mm

20.8 × 12.7 × 0.7 in

Note Compatible with all 1.1 products



#### Flow Walnut 1.2 Plinth

BU\_FT0031

Mat Walnut, Oiled

265 × 325 × 20 mm 10.4×12.8×0.7 in

Note Compatible with all 1.2 products



### Flow Walnut 2.4 Plinth

BU\_FT0032

Mat Walnut, Oiled

530×162×20 mm 20.8 × 6.3 × 0.7 in

Note Compatible with all 2.4 products



#### Flow Walnut 1.1 Two-Tier Stand

BU\_RS012 •

Mat Walnut, Lacquered Dim 574×323×441 mm

 $22.6 \times 12.7 \times 17.4 \text{ in}$ 

Note Includes 2 × BU\_FF011 Trays Assembly required



### Flow Walnut 1.2 Two-Tier Stand

BU\_RS011 •

Mat Walnut, Lacquered

309 × 323 × 441 mm 12.1 × 9.1 × 17.4 in

Note Includes 2 × BU\_FF012 Trays Assembly required



14 / FOOD & BEVERAGE / BUFFET / FLOW FOOD & BEVERAGE / BUFFET / FLOW / 15 • Denotes 'Gold' product











### Flow Stacking Bento

Curate delightful dining experiences with the modular Stacking Bento Boxes for meal and drinks delivery without single use plastics. Intelligently designed for properties where elegance and understated materials are as important as wellness and hygiene, Stacking Bento Boxes consolidate entire cuisine presentations for covered carriage and service to Bali beds, party villas or poolside loungers.

Flow trays are a sustainable solution, transferring easily from Bento arrangements to full buffet setups with frames, trolleys and stands.

Individual components to the Stacking Bento Box kits can fit seamlessly into the Flow system.

Bespoke Bento Box designs to fit individual service requirements are also available upon request.



### Flow Bento Kit 1.2 Small Meal

SET\_BBWSM

Mat Walnut, Lacquered 325 × 265 × 230 mm

12.8×10.4×9 in

Note Components: 1×BU\_FF062, 2×BU\_FF066, 1×BU\_FC062



Flow Bento Kit 1.1 Meal

SET\_BBWLM

Mat Walnut, Lacquered

530 × 325 × 230 mm

Note Components: 1 × BU\_FF061, 1 × BU\_FC061, 1 × BU\_FF062, 2 × BU\_FF066



### Flow 1.1 Bento Tray Lid

BU\_FC061

Mat Walnut, Lacquered

BU\_FC051

Mat Oak, Lacquered

Dim 530×325×20 mm  $20.8 \times 12.8 \times 0.8 \text{ in}$ 

Note Compatible with all 1.1 trays



### Flow 1.2 Bento Tray Lid

BU\_FC062

Mat Walnut, Lacquered

BU\_FC052

Mat Oak, Lacquered

Dim 325×265×20 mm 12.8 × 10.4 × 0.8 in

Note Compatible with all 1.2 trays



### Flow 1.8 Bento Tray Lid

BU\_FC066

Mat Walnut, Lacquered

BU\_FC056

Mat Oak, Lacquered

Dim 325×132×20 mm  $12.8\times5.2\times0.8$  in

Note Compatible with all 1.8 trays



### Flow 1.1 Bento Tray

BU\_FF061


Mat Walnut, Lacquer

BU\_FF051

Mat Oak, Lacquered

20.8 × 12.8 × 4.3 in 504×299×90 mm

Note Compatible with all 1.1 products



### Flow 1.2 Bento Tray

Mat Walnut, Lacquer

BU\_FF052

Mat Oak, Lacquered

325×265×110 mm 12.8 × 10.4 × 4.3 in

299×239×90mm

Note Compatible with all 1.2 products



### Flow 1.8 Bento Tray

Mat Walnut, Lacquer

BU\_FF056

Mat Oak, Lacquered

325×132×110 mm 12.8 × 5.2 × 4.3 in

299×105×90mm

Note Compatible with all 1.8 products



Denotes 'Gold' product

FOOD & BEVERAGE / BUFFET / FLOW / 17

### Flow White-Washed Trays & Stands

Illuminating and clarifying, white-washed ash Flow is perfect for an airy country brunch or summer setting. Designed for quick changeover, each Flow gastronorm tray can be easily transferred from back of house and incorporated into white-washed ash Flow stands.



#### Flow Tall White 1.1 Tray

BU\_FR046

Mat White-Washed, Lacquered

Dim 530 × 325 × 75 mm

MOQ 1

Note Compatible with all 1.1 products



### Flow White 1.1 Tray

BU\_FR04

Mat White-Washed, Lacquered

m 530×325×40 mm

MOQ 1

Note Compatible with all 1.1 products



### Flow Tall White 1.2 Tray

BU\_FR047

Mat White-Washed, Lacquered

m 325×265×75 mm 12.7×10.4×2.9 in

MOQ 1

Note Compatible with all 1.2 products



### Flow White 1.2 Tray

BU\_FR042

Mat White-Washed, Lacquered

m 325×265×40 mm 12.7×10.4×1.5 in

MOQ 1

Note Compatible with all 1.2 products



### Flow White 2.4 Tray

BU\_FR044

Mat White-Washed, Lacquered

Dim 530×162×40 mm 20.8×6.3×1.5 in

**MOQ** 1

Note Compatible with all 2.4 products



### Flow White 1.1 Two-Tier Stand

BU\_RS042

Mat White-Washed, Lacquered

Dim 574×323×441 mm 22.6×12.7×17.4 in

MOQ 1

Note Includes 2 × BU\_FR041 Trays Assembly required



### Flow White 1.2 Two-Tier Stand

BU\_RS041

Mat White-Washed, Lacquered

309 × 323 × 441 mm 12.1 × 9.1 × 17.4 in

MOQ 1

Note Includes 2 × BU\_FR042 Trays Assembly required



FOOD & BEVERAGE / BUFFET / FLOW / 19 • Denotes 'Gold' product

### Flow Black Trays & Stands

Elegant and timeless, black lacquered ash Flow items are the perfect addition to elegant gastronomic presentations. Designed for quick changeover, each Flow gastronorm tray can be easily transferred from back of house and incorporated into black lacquered Flow stands.



#### Flow Tall Black 1.1 Tray

Mat Black, Lacquered

Dim 530×325×75 mm

Note Compatible with all 1.1 products



### Flow Black 1.1 Tray

Mat Black, Lacquered Dim 530×325×40 mm

Note Compatible with all 1.1 products



#### Flow Tall Black 1.2 Tray

Black, Lacquered 325×265×75 mm 12.7×10.4×2.9 in

Note Compatible with all 1.2 products



#### Flow Black 1.2 Tray

Mat Black, Lacquered

Dim 325×265×40 mm 12.7×10.4×1.5 in

Note Compatible with all 1.2 products



### Flow Tall Black 1.4 Tray

BU\_FR038

Mat Black, Lacquered 265×162×75 mm 10.4×6.3×2.9 in



#### Flow Black 1.4 Tray

BU\_FR033

Mat Black, Lacquered 265×162×40 mm 10.4×6.3×1.5 in



### Flow Black 2.4 Tray

BU\_FR034

Mat Black, Lacquered

Dim 530×162×40 mm 20.8 × 6.3 × 1.5 in

Note Compatible with all 2.4 products



### Flow Black 1.1 Two-Tier Stand

BU\_RS032

Mat Black, Lacquered

Dim 574×323×441 mm 22.6×12.7×17.4 in

Note Includes 2 × BU\_FR031 Trays Assembly required



### Flow Black 1.2 Two-Tier Stand

BU\_RS031

Mat Black, Lacquered

309×323×441 mm 12.1 × 9.1 × 17.4 in

Note Includes 2 × BU\_FR032 Trays Assembly required



20 / FOOD & BEVERAGE / BUFFET / FLOW FOOD & BEVERAGE / BUFFET / BUF





### Flow Bento

The core of our Flow food and beverage system, our Flow trays form ideal Bento boxes for sumptuous cuisine carriage and display. Flow trays are crafted around a Gastronorm footprint, ideal for stacking and compartmentalising to create a wonderful single-serve experience.

Flow trays are a sustainable solution, transferring easily from Bento arrangements to full buffet setups with frames, trolleys and stands. Mix with lids and internal dividers to craft your Bento solution.

Bespoke Bento Box designs to fit individual service requirements also available upon request.



### Flow 1.1 Grey Bento Lid

BU\_BL011

Mat Grey Acrylic

Dim 310×515×4 mm 12.2×20.3×0.2 in

MOQ 1

Note Compatible with all Flow 1.1 Trays



### Flow 1.2 Grey Bento Lid

BU\_BL012

Mat Grey Acrylic

Dim 250×310×4 mm 9.8×12.2×0.2 in

MOQ 1

Note Compatible with all Flow 1.2 Trays



### Flow 1.1 Black Bento Divider

BU\_BD011

Mat Black, Lacquered

Dim 297×502×54 mm
11.7×19.8×2.1 in

MOQ 1

Note Compatible with all Flow Tall 1.1 Trays



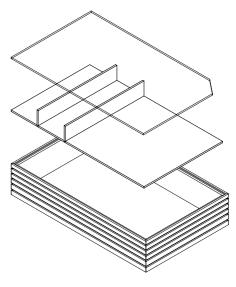
### Flow 1.2 Black Bento Divider

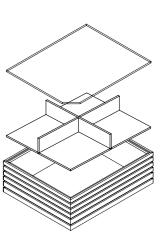
BU\_BD021

Dim 237×297×54 mm 9.3×11.7×2.1 in

MOQ 1

Note Compatible with all Flow Tall 1.2 Trays





Watch the Video



22 / FOOD & BEVERAGE / BUFFET / FLOW • Denotes 'Gold' product FOOD & BEVERAGE / BUFFET / FLOW / 23



### Flow Bread Display

A stunning addition to the gastronorm Flow system, the new Bread Box is available for covered, hygienic presentation of breads and bakery goods for large buffets and displays. Available in 1.1 and 1.3 sizes, the new Bread Box is an ideal new addition to Flow buffets.



### Flow Oak Single Bread Box

BU\_BD10NL •

Mat Oak, Matt Lacquer and Acrylic

Dim 349×176×190mm 13.7 × 6.9 × 7.4 in

**MOQ** 1



### Flow Walnut Single Bread Box

BU\_BD1WNL

Mat Walnut, Lacquered and Acrylic

Dim 349×176×190mm 13.7×6.9×7.4 in



### Flow Oak Triple Bread Box

BU\_BD30NL •

Mat Oak, Matt Lacquer and Acrylic

Dim 349×530×190mm 13.7×20.9×7.4 in

**MOQ** 1



### Flow Walnut Triple Bread Box

BU\_BD3WNL

Mat Walnut, Lacquered and Acrylic

Dim 349 × 530 × 190 mm 13.7 × 20.9 × 7.4 in

24 / FOOD & BEVERAGE / BUFFET / FLOW FOOD & BUFFET / FLOW FOOD & BUFFET / FLOW FOOD & BUFFET /

### Flow Sliding Lid

Designed for intuitive use, the Flow Sliding Lid provides a sleek aesthetic alternative to standard gastronorm lift-up lids and is ideal for covered food presentation as part of a large display or single-serve. The lid has been carefully designed for single-handed use, providing easy access and a smooth self-serving experience.

The Flow Sliding Lid is compatible with 1.1 Flow trays.





### Flow Sliding Lid

BU\_SL002 •

Mat Clear Acrylic

### Open

Dim 526×335×96 mm 20.7×13.2×3.8 in

#### Closed

11.8 × 13.2 × 3.8 in

моо

### **Flow Lid Liners**

Flow Lid Liners can be used as a lid or a liner, enabling Flow trays to carry fresh ice display for drinks or yogurt pots, or to transform trays into covered cuisine solutions.

The Flow Lid Liner is compatible with 1.1 Tall and 1.2 Tall Flow trays.

New dishwasher proof product launching in June 2023.





### Flow Tall 1.1 Lid Liner

BU\_TL1121 •

Mat Transparent PETG

Dim 310×515×53 mm 12.2×20.3×2 in

MOQ 1



### Flow Tall 1.2 Lid Liner

BU\_TL1221

Mat Transparent PETG

m 250×310×53 mm 9.8×12.2×2 in

MOQ 1

Note 2 Units required for use with 1.1 Tall Tray

26 / FOOD & BEVERAGE / BUFFET / FLOW FOOD & BEVERAGE / BUFFET / FLOW / 27 • Denotes 'Gold' product

### Flow Heating Unit

The Flow Heating Units are ideal for keeping food hot whilst on display, utilising ceramic heating element technology and offering an easily adjustable variable temperature control up to 140°C (284°F).

With a solid black lacquered, natural oak or walnut base and slate-like composite surface, the Flow Heating Unit offers a unique aesthetic solution to keeping food warm. Compatible with 1.1 Flow frames.





### Flow Oak Heating Unit

BU\_FH2101 •

Note UK Plug, cable included

BU FH2102 •


Note EU (2 pin) Plug, cable included

BU\_FH2104 •

Note US Plug, cable included

Mat Oak, Dekton

530 × 325 × 61 mm 20.8 × 12.8 × 2.4 in



### Flow Walnut Heating Unit

BU\_FH2201

Note UK Plug, cable included

BU FH2202

Note EU (2 pin) Plug, cable included

BU\_FH2204

Note US Plug, cable included

Mat Walnut, Dekton

Dim 530×325×61 mm 20.8 × 12.8 × 2.4 in



### Flow Black Heating Unit

BU\_FH2301

Note UK Plug, cable included

BU FH2302

Note EU (2 pin) Plug, cable included

BU\_FH2304

Note US Plug, cable included

Mat Black Lacquered, Dekton Dim 530 × 325 × 61 mm


20.8 × 12.8 × 2.4 in

### **Flow Cooling Tray**

The Flow Cooling Trays allow for elegant display of chilled gastronomy. Consisting of an ABS liner tray, cool pack, and food-safe slate, each Flow Cooling Tray offers a subtle addition to the Flow Range for chilled gastronomy.

Available in white-washed, black lacquered, natural oak, or natural walnut. The Flow Cooling Tray is compatible with 1.2 Flow frames.





### Flow Oak 1.2 Slate Cooling Tray

BU\_FR020 •

Mat Oak, Oiled

325×265×75 mm

12.8 × 10.4 × 3 in



### Flow Walnut 1.2 Slate Cooling Tray

BU\_FF010 •

Mat Walnut, Lacquered

Dim  $325 \times 265 \times 75 \text{ mm}$  $12.8 \times 10.4 \times 3 \text{ in}$ 



### Flow White 1.2 Slate Cooling Tray

Mat White-Washed, Lacquered

 $325 \times 265 \times 75 \text{ mm}$ 



BU\_FR040

12.8 × 10.4 × 3 in



BU\_FR030 •

Mat Black, Lacquered

Dim 325×265×75 mm 12.8 × 10.4 × 3 in

### Flow 1.2 Slate Insert

BU\_FT0050 •

Dim 310×250×5 mm 12×9.8×0.2 in

### Flow 1.2 Cooling Pack

BU\_CH001 •

Mat Plastic Freezer Pack


Dim  $255 \times 210 \times 30 \text{ mm}$ 


10 × 10 × 1.2 in

### Flow 1.2 Tray Insert

BU\_PT001 •

Mat ABS Plastic






Denotes 'Gold' product
 FOOD & BEVERAGE / BUFFET / FLOW / 29

### Flow Glass & Marble Plinths

Flow plinth tops are available in minimalist clear or smoked grey glass and luxurious white or grey marble.

Glass plinths are compatible with 1.1, 1.2, and 2.4 Flow frames. Marble plinths are compatible with 1.2 and 2.4 Flow frames.



#### Flow Glass 1.1 Plinth

BU\_FT0010


Mat Glass, Clear

BU\_FT0040

 $\begin{array}{ll} \textbf{Mat} & \text{Glass, Black} \\ \textbf{Dim} & 530 \times 325 \times 20 \text{ mm} \\ & 20.8 \times 12.7 \times 0.7 \text{ in} \\ \end{array}$ 

MOQ 1

Note Compatible with all 1.1 products



#### Flow Glass 1.2 Plinth

BU\_FT0012

Mat Glass, Clear

BU\_FT0042

Mat Glass, Black

Dim  $265 \times 325 \times 20 \text{ mm}$  $10.4 \times 12.8 \times 0.7 \text{ in}$ 

MOQ 1

Note Compatible with all 1.2 products



#### Flow Glass 2.4 Plinth

U\_FT0011

Mat Glass, Clear

BU\_FT0041

Mat Glass, Black

Dim  $530 \times 162 \times 20 \text{ mm}$  $20.8 \times 6.3 \times 0.7 \text{ in}$ 

MOQ 1

Note Compatible with all 2.4 products



### Flow Marble 1.2 Plinth

BU\_FT0022 •

Mat Marble, White

BU\_FT0062

Mat Marble, Grey

im 265 × 325 × 20 mm 10.4 × 12.8 × 0.7 in

10Q 1

Note Compatible with all 1.2 frames

### Flow Marble 2.4 Plinth

BU\_FT0020 •

Mat Marble, White

BU\_FT0060 •

Mat Marble, Grey

m 530×162×20 mm 20.8×6.3×0.7 in

MOO 1

Note Compatible with all 2.4 frames



Denotes 'Gold' product

FOOD & BEVERAGE / BUFFET / FLOW / 31

### **Flow Frames**

Stainless or black powdercoated steel frames offer flat or angled display for use with all Flow trays and plinths.



### Flow Tall Flat 1.1 Frame

BU\_FL001 •

Mat Stainless Steel

BU\_FL021 •

Mat Black Powdercoated Steel

Dim 530 × 325 × 184 mm 20.9 × 12.8 × 7.2 in

**40Q** 1



### Flow Tall Angled 1.1 Frame

BU\_FL003

Mat Stainless Steel

BU\_FL023

Mat Black Powdercoated Steel

Dim 530×315×182 mm 20.9×12.4×7.1 in

**MOQ** 1



#### Flow Low Flat 1.1 Frame

BU\_FL002 •

Mat Stainless Steel

BU\_FL022 •

Mat Black Powdercoated Steel

 $\begin{array}{ccc} \text{Dim} & 530 \times 325 \times 99 \text{ mm} \\ & 20.9 \times 12.8 \times 3.9 \text{ in} \end{array}$ 

MOO 1



### Flow Low Angled 1.1 Frame

BU\_FL004

Mat Stainless Steel

BU\_FL024

Mat Black Powdercoated Steel

Dim  $530 \times 315 \times 97 \text{ mm}$  $20.9 \times 12.4 \times 3.8 \text{ in}$ 

**v**oo 1



### Flow Tall Flat 1.2 Frame

BU\_FL005

Mat Stainless Steel

BU\_FL025

Mat Black Powdercoated Steel

Dim 265 × 325 × 184 mm 10.4 × 12.8 × 7.2 in

**MOQ** 1



### Flow Tall Angled 1.2 Frame

BU\_FL007

Mat Stainless Steel

BU\_FL027

Mat Black Powdercoated Steel

Dim 265×315×182 mm 10.4×12.4×7.1 in

**MOQ** 1



### Flow Low Flat 1.2 Frame

BU\_FL006 •

Mat Stainless Steel

BU\_FL026 •

Mat Black Powdercoated Steel

Dim 265×325×99 mm 10.4×12.8×3.9 in

MOQ 1



### Flow Low Angled 1.2 Frame

BU\_FL008 •

Mat Stainless Steel

BU\_FL028

Mat Black Powdercoated Steel

Dim 265×315×97 mm 10.4×12.4×3.8 in

**MOQ** 1



### Flow Tall Flat 2.4 Frame

BU\_FL009 •

Mat Stainless Steel

BU\_FL029

Mat Black Powdercoated Steel

Dim  $530 \times 163 \times 184 \text{ mm}$  $20.9 \times 6.4 \times 7.2 \text{ in}$ 

MOO



### Flow Low Flat 2.4 Frame

BU\_FL010 •

Mat Stainless Steel

BU\_FL030 •

Mat Black Powdercoated Steel

 $\begin{array}{ccc} \text{Dim} & 530 \times 163 \times 99 \text{ mm} \\ & 20.9 \times 6.4 \times 3.9 \text{ in} \end{array}$ 

MOQ 1


### Materials and Colours







Black Powdercoated Steel



• Denotes 'Gold' product FOOD & BEVERAGE / BUFFET / FLOW / 33

### Flow Labels & Holders

Add functionality to your display with labeling. Flow label holders slot easily onto the edge of Flow trays and stands or can be used as stand-alone products.



### Flow Brass Label Holder

BU\_LH002 •

Mat Brushed Brass

Dim 30ø×38 mm 1.2ø×1.5 in

Note Compatible with all Flow trays



### Flow Stainless Steel Label Holder

Mat Brushed Stainless Steel

Dim 30ø×38 mm 1.2ø×1.5 in

Note Compatible with all Flow trays



### Flow Blank Label Card

BU\_LC001

Note Pack of 250

Mat Uncoated Paper, White

Dim 86×55 mm 3.4×2.2 in





Denotes 'Gold' product

FOOD & BEVERAGE / BUFFET / FLOW / 35

### Flow Trolleys

The Flow Trolley has been specified by the Craster design team to offer complete display flexibility. With multiple extending shelves and folding platforms, each trolley offers an adaptable solution for both single and double-sided service for action stations or grab-and-go display.

Flow's interchangeable and stackable components offer versatility to tailor gastronomic display and allow for efficient replenishment between front and back-of-house.



#### Flow Oak Double Trolley

TO\_RS101 •

Mat Oak, Matt Lacquer

Open

Dim 1694×1082×960 mm 66.7×42.6×37.8 in

Closed

Dim 1356 × 700 × 960 mm 53.4 × 27.6 × 37.8 in

MOQ 1

Note Maximum Load: 20kg per shelf, 10kg per flap



### Flow Oak Single Trolley

TO\_RS102

Mat Oak, Matt Lacquer

Open:

Dim 1159×1082×960 mm 45.6×42.6×37.8 in

Closed:

Dim 821×700×960 mm 32.3×27.6×37.8 in

MOQ

Note Maximum Load: 20kg per shelf, 10kg per flap



### Flow Walnut Double Trolley

TO\_RS103

Mat Walnut, Matt Lacquer

Open

Dim 1694×1082×960 mm 66.7×42.6×37.8 in

Closed

Dim 1356×700×960 mm 53.4×27.6×37.8 in

MOQ

Note Maximum Load: 20kg per shelf, 10kg per flap



### Flow Walnut Single Trolley

TO\_RS104

Mat Walnut, Matt Lacquer

Open:

Dim 1159×1082×960 mm 45.6×42.6×37.8 in

Closed

Dim 821×700×960 mm 32.3×27.6×37.8 in

**MOQ** 1

Note Maximum Load: 20kg per shelf, 10kg per flap

36 / FOOD & BEVERAGE / BUFFET / FLOW





Denotes 'Gold' product

FOOD & BEVERAGE / BUFFET / FLOW / 37

### Flow Hot and Cold Trolleys

The Flow Hot and Cold Trolley delivers dual cooling and heating functionality in one compact, versatile display unit, enabling functional flexibility from chilled breakfast juice stations to heated brunch action stations and frosted grab-and-go cuisine presentation. Specified by the Craster design team to withstand temperature changes, the food-safe, durable top offers a wide temperature range from -5°C (23°F) to 140°C (284°F). The trolley features multiple extending shelves, giving added storage for multi-height display with double-sided service.



### Flow Oak Hot & Cold Trolley

TO\_HC2101

Plug UK Plug

TO\_HC2102

Plug US Plug

TO\_HC2104

Plug EU (2 pin) Plug

Mat Matt Lacquered Oak, Dekton

Open

 $\begin{array}{cc} \text{Dim} & 1489 \times 1082 \times 960 \text{ mm} \\ & 58.6 \times 42.6 \times 37.8 \text{ in} \end{array}$ 

Closed

Dim 829×700×960 mm

 $32.6 \times 27.6 \times 37.8 \text{ in}$ 

MOQ 1

Note Maximum Load: 20kg per shelf, 10kg per flap Variable Temperature from -5°C to +140°C



### Flow Walnut Hot & Cold Trolley

TO\_HC2201

Plug UK Plug

TO\_HC2202

Plug US Plug

TO\_HC2204

Plug EU (2 pin) Plug

Mat Matt Lacquer Walnut, Dekton

Dim 1489×1082×960 mm

58.6×42.6×37.8 in **Closed** 

Dim 829×700×960 mm

32.6 × 27.6 × 37.8 in

MOQ 1

Note Maximum Load: 20kg per shelf, 10kg per flap Variable Temperature from -5°C to +140°C



Denotes 'Gold' product

FOOD & BEVERAGE / BUFFET / FLOW / 39

### Flow Oak Troughs

Designed and developed to offer the Flow Range greater volume capacity, the Flow Oak Troughs are ideal for bottle services. Trough liners enable easy replenishment and can extend the lifetime of the oak.



### Flow Tall Oak Trough Tray

BU\_RS009

Mat Oak, Matt Lacquer

Dim 530×250×200 mm 20.9×9.8×7.9 in

MOQ 1



### Flow Oak Trough Tray

BU\_RS007

Mat Oak, Matt Lacquer

Dim 530×250×160 mm 20.9×9.8×6.3 in

MOQ 1



### Flow Oak Half Trough Tray

BU\_RS008

Mat Oak, Matt Lacquer

Dim 265×250×160 mm 10.4×9.8×6.3 in

MOQ 1



### Flow Half Trough Liner

BU\_TL1321

Mat Transparent PETG

 $\begin{array}{ccc} \textbf{Dim} & 250 \times 235 \times 128 \text{ mm} \\ & 9.8 \times 9.2 \times 5 \text{ in} \end{array}$ 

**ио**Q 1

Note 2 Units required for use with Flow Trough Tray



### Flow Tall Oak Trough

BU\_RS005

Mat Oak, Matt Lacquer

Dim 574×250×857 mm 22.6×9.8×33.7 in

MOQ 1

Note Includes: BU\_RS009 & BU\_RS007 Assembly required



### Flow Oak Trough

BU\_RS006

 $\begin{array}{ll} \textbf{Mat} & \text{Oak, Matt Lacquer} \\ \textbf{Dim} & 574 \times 250 \times 432 \text{ mm} \\ 22.6 \times 9.8 \times 17 \text{ in} \end{array}$ 

MO0 1

Note Includes: BU\_RS009 Assembly required



### Fare Trolley System

A configurable F&B distribution and display system, the new Fare Trolley Range offers operational efficiency across a property from morning to night.

Designed to a gastronorm footprint and with agility in mind, Fare's modular approach allows trolleys to be used in isolation or built out to larger stations using the drop-in bridge.

The contemporary metal frame complements a selection of shelf materials (hardwoods and HPLs), which are reversible and replaceable, extending the longevity of the product.

Additional accessories extend the functionality with speed rails to maximise surface area and panels to conceal lower and middle shelves available, allowing the system to spend as much time as possible front of house and respond to changing needs throughout the day.

atch the Video

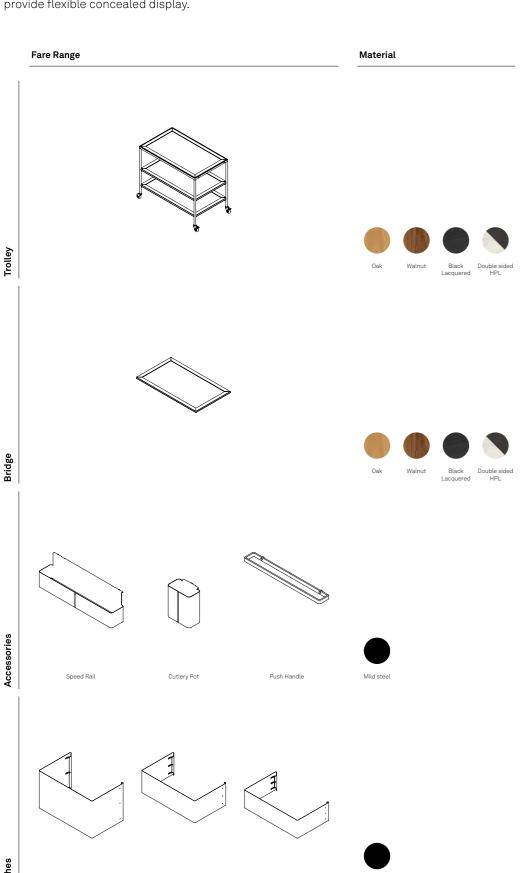


### Fare Trolley System

The Fare Trolley collection offers multiple configuration options.

Select from solid timber or HPL options and extend presentation surfaces using the bridges, which fit between two trolleys on the short or long side.

Additional accessories with speed rails and pots maximise surface area and mesh panels provide flexible concealed display.





44 / FOOD & BEVERAGE / BUFFET / FARE FOOD & BEVERAGE / BUFFET / FARE / 45 • Denotes 'Gold' product





### **Fare Trolley System**

The Fare Trolley and Bridge are designed to optimise F&B presentations, with the flexible slot in bridge fitting on top of the trolley for transport and storage and easily bridging two trolleys to provide additional surface display. Available in solid timber and HPL options



#### Fare Oak Trolley

TO\_MOD31\_OAKN

Mat Oak, Matt Lacquer

Dim 1100×650×880 mm 43.3×25.6×34.6 in



#### Fare Oak Bridge

TO\_MODB31\_OAKN

Mat Oak, Matt Lacquer

Dim 1100×650×28 mm 43.3×25.6×1.1 in



### Fare Walnut Trolley

TO\_MOD31\_WALN

Mat Walnut, Lacquered 1100×650×880 mm

43.3×25.6×34.6 in



### Fare Walnut Bridge TO\_MODB31\_WALN

Mat Walnut, Lacquered Dim 1100×650×28 mm

43.3×25.6×1.1 in



### Fare Black Trolley

TO\_MOD31\_OAKB

Mat Black, Lacquered

Dim 1100×650×880 mm  $43.3 \times 25.6 \times 34.6 \text{ in}$ 



### Fare Black Bridge

TO\_MODB31\_OAKB

Mat Black, Lacquered

Dim 1100×650×28 mm

**MOQ** 1



43.3×25.6×1.1 in



#### Fare HPL Black and White Marble Trolley

TO\_MOD31\_B4245

Mat Double sided HPL Dim 1100×650×880 mm

 $43.3 \times 25.6 \times 34.6$  in

MOQ 1



### Fare HPL Black and White Marble Bridge Top

TO\_MODB31\_B4245

Mat Double sided HPL Dim 1100×650×28 mm

43.3×25.6×1.1 in









• Denotes 'Gold' product

### **Fare Trolley Accessories**

The Fare Accessories offer additional functionality to the trolley system, with speed rails and pots slotting on to the top of the trolley ideal for bottles, cutlery or merchandising, and mesh panels providing covered solutions, which roll up for easy storage.



### Fare Trolley Speed Rail

TO\_MOD\_SRGNMSPCB

Mat Mild steel, black powdercoat, Polyester Felt

Dim 650×123×212 mm 25.6×4.8×8.4 in



### Fare Trolley Cutlery Pot

TO\_ MOD\_CPMSPCB

Mat Mild steel, black powdercoat, Polyester Felt

Dim 125×78×152 mm 4.9×3.1×6 in

MOQ 1



FOOD & BEVERAGE / BUFFET / FARE / 47

### Fare Trolley Push Handle

TO\_MOD\_PHGNMSPCB

Mat Mild steel, black powdercoat, Polyester Felt

Dim 650×93×25 mm 25.6×3.6×1 in



### Fare Trolley Full Three Side Mesh

TO\_MOD\_MP31F3MEB

Mat Poly Mesh, Elastic, Press Studs

Dim 2716 × 667 mm 107 × 26.3 in

MOQ 1



### Fare Trolley Upper Three Side Mesh

TO\_MOD\_MP31U3MEB

Mat Poly Mesh, Elastic, Press Studs

Dim 2716 × 667 mm 107 × 26.3 in

MOQ 1



### Fare Trolley Lower Three Side Mesh

TO\_MOD\_MP31L3MEB

Mat Poly Mesh, Elastic, Press Studs

Dim 2716 × 667 mm 107 × 26.3 in



### Tilt

Tilt is a unique, flexible display system that offers endless possibilities for creative gastronomic expression.

Comprised of multi-height cylindrical metal frames in stainless, black powdercoated steel or brass compatible with serving top solutions in a variety of materials, the Tilt Range enables creative display with elegance and poise.

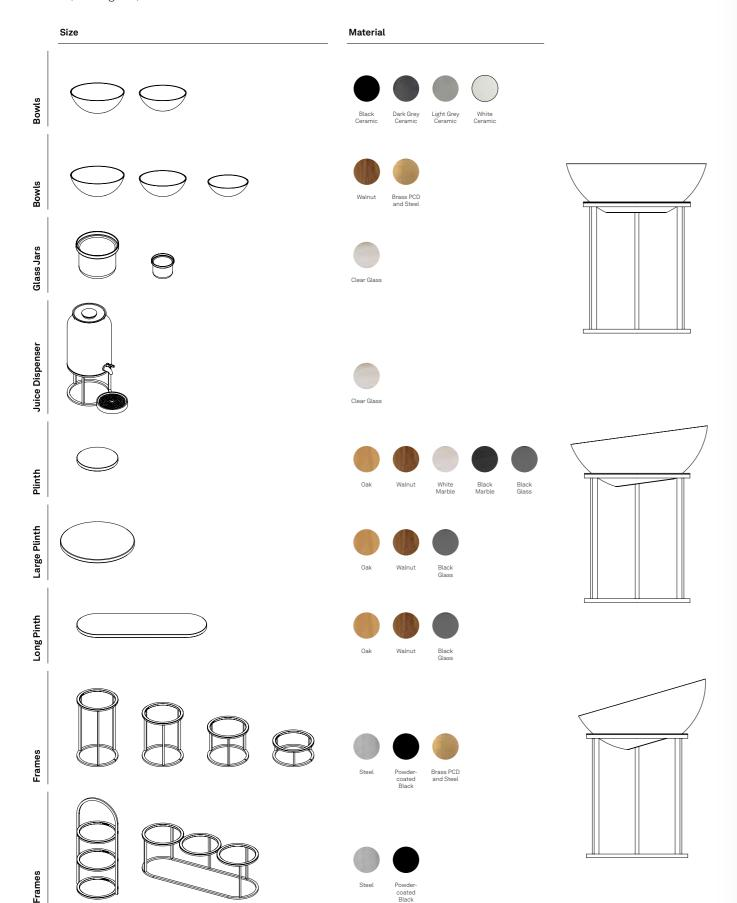
Tilt's interchangeable serving tops include bowls, extended plinths and juice dispensers, offering an elegant display service ready for quick changes between meals. Each component is also ideal for single-serve, with sleek salad bowls and luxurious marble plinths ideal for desserts.

50 / FOOD & BEVERAGE / BUFFET / TILT

### Tilt Range

Tilt is a flexible system comprised of cylindrical metal frames compatible with serving top solutions for both wet and dry foods as part of a large display or in single-serve.

To build a custom display, select a frame height, then pick from bowls, plinths and juice dispensers made from luxurious marble, black glass, stainless steel or solid wood.



FOOD & BEVERAGE / BUFFET / TILT / 51 • Denotes 'Gold' product

### **Tilt Bowls**

Tilt bowls are intelligently engineered to fit seamlessly within Tilt frames, with an ability to be tilted at various angles to enhance food volume. Ceramic bowls are perfect for cereal and salad presentation and brass is an ideal material for wet food display. Select walnut to match plinth and tray materials.



#### Tilt Black Ceramic Bowl

### BW\_CR1801 •

Dim 290ø×100 mm

Note Dishwasher safe



Mat Ceramic Dim 250ø×85 mm

Note Dishwasher safe





### BW\_CR1501 •

Mat Ceramic 290ø×100 mm

3.5 litres 0.9 gallons

Dishwasher safe



BW\_CR1502 •

Mat Ceramic Dim 250ø×85 mm

0.5 gallons

MOQ 1 Note Dishwasher safe



### Tilt Light Grey Ceramic Bowl

#### Large BW\_CR1601 •

290ø×100 mm

0.9 gallons

Note Dishwasher safe

### Medium

BW\_CR1602 •

Mat Ceramic Dim 250ø×85 mm

9.8ø×3.3 in 2 litres 0.5 gallons

Note Dishwasher safe

Small

MOQ

BW\_WR1201 •

215ø×70 mm

 $8.5 \text{ø} \times 2.7 \text{ in}$ 

0.8 litres

### Tilt White Ceramic Bowl

#### Large BW\_CR1701 •

290ø×100 mm

3.5 litres

0.9 gallons

Note Dishwasher safe

#### Medium BW\_CR1702

Mat Ceramic Dim 250ø×85 mm

9.8ø×3.3 in

0.5 gallons

Note Dishwasher safe



### Tilt Walnut Wood Bowl

#### Large BW\_WR1203 •

Dim 285ø×100 mm

2.9 litres MOQ

Medium BW\_WR1202 •

MOQ 1

Mat Walnut Mat Walnut 250ø×85 mm  $9.8 \text{ø} \times 3.3 \text{ in}$ 1.7 litres

0.4 gallons



### Large

11.2ø × 3.9 in

4.1 litres 1.1 gallons

Note Dishwasher safe

### Medium BW\_BR1902 •

Mat Brass PVD and Dim 250ø×85 mm

9.8ø×3.3 in 0.7 gallons

Note Dishwasher safe

Note Dishwasher safe



### Tilt Brass Bowl

### BW\_BR1903 • Brass PVD and

285ø×100 mm

Brass PVD and **Dim** 215ø×70 mm

Small

BW\_BR1901

8.5ø×2.7 in 1.5 litres 0.4 gallons

52 / FOOD & BEVERAGE / BUFFET / TILT FOOD & BEVERAGE / BUFFET / TILT / 53 • Denotes 'Gold' product





### **Tilt Frames**

Tilt frames feature a precision fitted rubber ring, which gently grips the bowl and plinth surfaces, allowing for curated display with secure positioning.

Available in stainless or black powdercoated steel and brass.



### Tilt Extra Tall Stainless Steel Frame

BU\_RR6104

Mat Stainless Steel

 $\textbf{Dim} \quad 218 \texttt{ø} \times 350 \ \text{mm}$ 

8.6ø×13.7 in



### Tilt Tall Stainless Steel Frame

BU\_RR6103 •

Mat Stainless Steel

Dim  $218ø \times 265 \text{ mm}$ 8.6ø×10.4 in



### Tilt Medium Stainless Steel Frame

BU\_RR6102 •

8.6ø×7 in



### Tilt Low Stainless Steel Frame

Mat Stainless Steel  $\textbf{Dim} \quad 218 \texttt{ø} \times 180 \ \text{mm}$ 

BU\_RR6101 •

Mat Stainless Steel Dim 218ø×95 mm 8.6ø×3.7 in



### Tilt Extra Tall Black Frame

BU\_RR6204 •

Mat Powder Coated Black

Dim 218ø×350 mm 8.6ø×13.7 in

MOQ 1



### Tilt Tall Black Frame

BU\_RR6203 •

Mat Powder Coated Black

Dim 218ø×265 mm 8.6ø×10.4 in

MOQ 1



### Tilt Medium Black Frame

BU\_RR6202 •

Mat Powder Coated Black

Dim 218ø×180 mm

8.6ø×7 in MOQ 1



### Tilt Low Black Frame

BU\_RR6201 •

Mat Powder Coated Black

Dim 218ø×95 mm 8.6ø×3.7 in

**MOQ** 1



### Tilt Extra Tall Brass Frame

BU\_RR6304

Mat Brass PVD and Stainless Steel

Dim 218ø×350 mm 8.6ø×13.7 in

MOQ 1



### Tilt Tall Brass Frame

BU\_RR6303

Mat Brass PVD and Stainless Steel Dim 218ø×265 mm

8.6ø×10.4 in **MOQ** 1



### Tilt Medium Brass Frame

BU\_RR6302

Mat Brass PVD and Stainless Steel Dim 218ø×180 mm

8.6ø×7 in **MOQ** 1



### Tilt Low Brass Frame

BU\_RR6301

Mat Brass PVD and Stainless Steel

Dim 218ø×95 mm 8.6ø×3.7 in

54 / FOOD & BEVERAGE / BUFFET / TILT • Denotes 'Gold' product FOOD & BEVERAGE / BUFFET / TILT / 55





### **Tilt Frames**

Choreograph exceptional culinary displays with the new Tilt Triple Frame. Pair a stainless steel or black Triple Frame with juice dispensers, glass jars or a range of luxurious plinths to create visually powerful, multi-material presentations. Three-Tier Frames offer ideal high tea service platforms.



### Tilt Stainless Steel Three-Tier Frame

BU\_RR6105

Mat Stainless Steel

Dim 242×218×553 mm 9.5×8.6×21.8 in



### Tilt Black Three-Tier Frame

BU\_RR6205 •

Mat Powder Coated Black

242×218×553 mm 9.5×8.6×21.8 in



### Tilt Stainless Steel Triple Frame

BU\_TR001

Dim 662×218×180 mm 26×8.6×7 in



### Tilt Black Triple Frame

BU\_TR021 •

Mat Powder Coated Black

Dim  $662 \times 218 \times 180 \text{ mm}$  $26 \times 8.6 \times 7 \text{ in}$ 



FOOD & BEVERAGE / BUFFET / TILT / 57 • Denotes 'Gold' product

### **Tilt Plinths**

Perfectly proportioned plinths for cake, bread and wet or dry ambient foods display in robust hardwoods and luxurious marbles. Large and Round plinths locate securely onto Tilt frames while Long plinths are carried by pairs of frames.



### Tilt Large Round Oak Plinth

BU\_0P1119

Mat Oak, Oiled

Dim 320ø×25 mm 11.6ø×1 in

Note Compatible with cloche BU\_GC001



### Tilt Large Round Walnut Plinth

BU\_WP1219 • Mat Walnut, Oiled

Dim 320ø×25 mm

MOQ 1

Note Compatible with cloche BU\_GC001



### Large Glass Cloche

BU\_GC001 •

Mat Glass

Dim 296ø×145 mm 11.6ø×5.7 in

**MOQ** 1



### Tilt Long Oak Plinth

BU\_0P1108

Mat Oak, Oiled

Dim 770×218×25 mm 30.3×8.6×1 in

MOQ 1



### Tilt Long Walnut Plinth

BU\_WP1208 •

Dim 770×218×25 mm 30.3×8.6×1 in

MOQ 1

Mat Walnut, Oiled



### Tilt Round Oak Plinth

BU\_0P1109

Mat Oak, Oiled  $\textbf{Dim} \hspace{0.5cm} 218 \text{ø} \hspace{-0.2cm} \times \hspace{-0.2cm} 25 \hspace{0.5cm} \text{mm}$ 

8.6ø×1 in



### Tilt Round Walnut Plinth

BU\_WP1209 •

Mat Walnut, Oiled

Dim 218ø×25 mm 8.6ø×1 in

MOQ 1



### Tilt Round White Marble Plinth

BU\_MP1609 •

Mat White Marble Dim 218ø×25 mm

8.6ø×1 in



Tilt Round Grey Marble Plinth

BU\_MP1509 •

Mat Grey Marble

Dim 218ø×25 mm 8.6ø×1in



 Denotes 'Gold' product FOOD & BEVERAGE / BUFFET / TILT / 59

### **Tilt Black Glass Plinths**

Black glass is our latest addition to the versatile Tilt buffet system. Designed to celebrate sophisticated gastronomy, these sleek, reflective plinths accentuate and reflect the cuisine display.

The lustrous dark surface sharply contrasts food textures, providing a blank canvas for unique cuisine curation. Crafted from bonded Float glass, each plinth invisibly and securely locates onto the Tilt frame to create a minimailist, seamless display surface.

Designed to fit seamlessly with all Tilt frames, plinths can be tiered to create a multi-height display.



### Tilt Large Round Black Glass Plinth

BU\_GP0041

Mat Soda Lime Glass

Dim 320ø×20 mm 11.6ø×0.8 in

Note Compatible with cloche BU\_GC001



### Tilt Long Black Glass Plinth

BU\_GP0040

Mat Soda Lime Glass

770 × 218 × 20 mm 30.3 × 8.6 × 0.8 in



### Tilt Round Black Glass Plinth

BU\_GP0042

Mat Soda Lime Glass

218ø×20 mm 8.6ø×0.8 in





FOOD & BEVERAGE / BUFFET / TILT / 61 • Denotes 'Gold' product

### **Tilt Drinks Service**

With its elegant curves and simple, functional features, the ice-free Tilt Juice Dispenser is a perfect addition to any group setting, quenching guests' thirst with a seamless serving experience.

The innovative ice-free cooling system keeps 8 litres of liquid (2.1 Gallons) cool for up to 4 hours, ensuring seamless service across safely-timed guest visits, with an intelligently-designed drip tray locating easily onto the Tilt frame for enhanced stability and reduced spills.

Hand blown from soda lime glass, our carafes feature a tapered neck with angled top for pouring. Ideal for serving water or juices, the carafe can be used alone or combined with Flow Carafe Risers or Flow 2.4 Carafe Plinths to create a unique display for groups or alone for in-room or at-table dining.



### Tilt Juice Dispenser

SET\_JD•

Note Tilt frame not included

SET\_JDTR •

Note BU\_RR6102 Tilt Medium Stainless Steel Frame included

Mat Clear Glass and Stainless Steel

Dim 218 × 348 × 322 mm 8.6 × 13.7 × 12.7 in

2.1 gallons MOQ 1





#### Tilt Glass Carafe

BU\_CF0109 •

Mat Soda Lime Glass Dim 92ø×271 mm

3.6ø×10.7 in Vol 0.8 litres

0.21 gallons

MOQ 1



### Flow Oak 2.4 Carafe Plinth

Mat Oak, Lacquered

Tilt Tall Oak Carafe Riser

**Dim** 116ø×117 mm 4.6ø×4.6 in

BU\_CR0103

### Tilt Mid Oak Carafe Riser

BU\_CR0102

Mat Oak, Lacquered

Dim 116ø×71 mm 4.6ø×2.8 in

### Tilt Low Oak Carafe Riser

BU\_CR0101

Mat Oak, Lacquered

Dim 116ø×25 mm

MOQ 1



BU\_FT0103

Mat Oak, Lacquered

530×162×20 mm 20.8×6.3×0.7 in

Note Compatible with all 2.4 products



### Flow Walnut 2.4 Carafe Plinth

BU\_FT0203

Mat Walnut, Lacquered

Dim 530×162×20 mm 20.8×6.3×0.7 in

Note Compatible with all 2.4 products

62 / FOOD & BEVERAGE / BUFFET / TILT FOOD & BEVERAGE / BUFFET / TILT / 63





### Tilt Glass Jars

Designed to fit with three different height Tilt frames, these three-litre jars are the perfect solution for elegant cereal or ice display. The turned walnut or oak lid can sit effortlessly on the edge of the jar for single-handed serving, adding a high end feel to a single-serve presentation or hygiene-conscious buffet.

Cut from solid walnut or oak, the Wooden Spoon completes the functional Tilt Jar set. Each Wooden Spoon is ergonomically designed for easy handling.



### Tilt Large Glass Jar

BU\_GJ001 •

Mat Soda Lime Glass

Dim 218ø×165 mm
8.6ø×6.5 in

Tilt Walnut Jar Base

BU\_WB001

Mat Walnut, Oiled

Dim 210ø×19 mm

8.3ø×0.7 in

ol 3 litres 0.79 gallons

**MOQ** 1



BU\_0L001 •

Mat Oak, Oiled

Dim 207ø×30 mm
8.1ø×1.1 in

**MOQ** 1



Tilt Oak Spoon

BU\_SP011

Mat Oak, Oiled

Dim 245×80×38 mm
9.6×3.1×1.5

**MOQ** 1



### Tilt Walnut Jar Lid

BU\_WL001 ◆

Mat Walnut, Oiled

Dim 207ø×30 mm
8.1ø×1.1 in

MOQ 1



Tilt Walnut Spoon

BU\_SP001 •

Mat Walnut, Oiled

Dim 245×80×38 mm 9.6×3.1×1.5

**MOQ** 1



### Tilt Oak Mini Glass Jar Set

SET\_GJ001

### Tilt Mini Glass Jar

Mat Soda Lime Glass

Dim  $125\emptyset \times 95 \text{ mm}$  $5\emptyset \times 3.7 \text{ in}$ 

**vol** 500 ml

Tilt Oak Mini Jar Lid

Mat Oak, Oiled

Dim 116ø×17 mm 4.6ø×0.7 in

Tilt Oak Mini Jar Triple Base

Mat Oak, Oiled

Dim 450×145×15 mm 17.7×5.7×0.6 in

MOQ



### Tilt Walnut Mini Glass Jar Set

SET\_GJW01 •

### Tilt Mini Glass Jar

Mat Soda Lime Glass
Dim 125ø×95 mm

5ø×3.7 in

**vol** 500 ml

Tilt Walnut Mini Jar Lid

Mat Walnut, Oiled

Dim 116ø×17 mm

Tilt Walnut Mini Jar Triple Base

Mat Walnut, Oiled

Dim 450×145×15 mm 17.7×5.7×0.6 in

64 / FOOD & BEVERAGE / BUFFET / PORCELAIN FOOD & BEVERAGE / BUFFET / PORCELAIN / 65 • Denotes 'Gold' product

### **Porcelain Condiment Pots**

Introducing Craster porcelain. Use the elegant porcelain condiment pots alone or create a statement display with a solid timber plinth, beautifully designed in oak or walnut.





### Oak Porcelain Condiment Set

SET\_CSO

Mat Porcelain, Oak

Dim 260×100×65 mm 10.2×3.9×2.5 in



### Walnut Porcelain Condiment Set

SET\_CSW

Mat Porcelain, Walnut

260×100×65 mm 10.2×3.9×2.5 in

### Porcelain Amuse Bouche

Elevate small serve presentation with this delicately angled, slim-walled porcelain range.

A contemporary take on amuse bouche presentation, our intelligently-designed angled amuse bouche vessel is ideal for use with delicate, small-serve cuisine. Available in packs of six.






### Porcelain Amuse Bouche Set

BU\_PAB001

Mat Porcelain, Glazed

Dim 98×58×25 mm 3.8×2.3×1 in



### Alto

Alto is a sleek display range that combines simplicity, beauty and informality.

Available in solid walnut, the collection comprises a range of multi-height risers and boards for unique and creative display.

Featuring a removable tripod base in black metal and chamfered edges, the Alto Range is perfect for informal presentations, from grab-and-go breakfast pastries to contemporary afternoon tea.

The signature Alto Buffet piece is a three tier cake stand, which can be used as a singular focus item or nested with other elements of the Alto Range to create a multi-height display.

The elegant black exterior of the complementary pots creating a striking contrast to conventional metal serving ware and are ideal for single-serve portions.



FOOD & BEVERAGE / BUFFET / ALTO / 69 • Denotes 'Gold' product

### Alto Cake Stand, Bowl and Boards

Available in walnut, Alto offers flexible presentation with a range of plinths and boards with removable tripod bases for multi-height display. A sleek collection designed to provide a competitively-priced solution for ambient food display, this range is perfect for high tea presentation or grab-and-go.





### Alto Walnut Three-Tier Cake Stand

BU\_SF21346 •

Mat Walnut, Oiled

Dim 325ø×583.5 mm 12.8ø×23 in

### Alto Walnut Bowl

BU\_SC21343

Mat Walnut, Oiled

325ø×55 mm 12.8ø×2.2 in







### Alto Large Tall Walnut Riser

BU\_SA21353

Mat Walnut, Oiled

400ø×140 mm 15.7ø×5.5 in



### Alto Large Low Walnut Riser

BU\_SA21352

Mat Walnut, Oiled 400ø×80 mm

15.7ø×3.1 in



### Alto Large Walnut Board

BU\_SB21352

Mat Walnut, Oiled

400ø×20 mm 15.7ø×0.8 in





### Alto Small Tall Walnut Riser

BU\_SA21343

Mat Walnut, Oiled

 $\textbf{Dim} \quad 325 \texttt{ø} \times 140 \ \text{mm}$ 12.8ø×5.5 in

### Alto Small Low Walnut Riser

BU\_SA21342 •

Mat Walnut, Oiled

325ø×80 mm 12.8ø×3.1 in



Denotes 'Gold' product

FOOD & BEVERAGE / BUFFET / ALTO / 71

# Alto Pots & Label Holder

With their black finish and bevelled base, these elegant pots are designed to complement the Alto display range.

Available in four sizes, the dishwasher-safe pots are ideal for single-serve portions and can be used on their own as an elegant highlight piece or with Alto Cake Stands, Bowls and Boards.



### Alto Large Chip Pot

CP\_AB003

Mat Black PVD and Stainless Steel

Dim  $100@ \times 100 \text{ mm}$   $3.9@ \times 3.9 \text{ in}$ 

**voi** 560 ml 19 oz

MOQ 1



### Alto Medium Chip Pot

CP\_AB002

Mat Black PVD and Stainless Steel
Dim 85ø×85 mm

3.3ø×3.3 in **vol** 330 ml

11 oz



### Alto Small Chip Pot

CP\_AB001

Mat Black PVD and Stainless Steel

Dim 66ø×66 mm
2.6ø×2.6 in

**Vol** 150 ml 5 oz



### Alto Mini Chip Pot

CP\_AB000

Mat Black PVD and Stainless Steel

 $\begin{array}{cc} \textbf{Dim} & 55 \varnothing \times 55 \text{ mm} \\ & 2.2 \varnothing \times 2.2 \text{ in} \end{array}$ 

100 ml 3.4 oz

**MOQ** 1



### Alto Stainless Steel Label Holder

LH\_AS001

Mat Stainless Steel

 $\textbf{Dim} \quad 25 \emptyset \! \times \! 25 \, \text{mm}$ 

1ø×1 in



LH\_AB001

Mat Powder Coated Black
Dim 25ø×25 mm

1ø×1 in

MOQ 1





FOOD & BEVERAGE / BUFFET / RUSTIC / 73 • Denotes 'Gold' product

# **Rustic Stands**

Made from solid oak, our range of Rustic display stands have been designed to showcase and celebrate natural fresh produce.



### Rustic Regular Oak Three-Tier Stand

RU\_476\_D •

Mat Oak, Oiled

### Upper Tier

Dim 395 × 395 × 330 mm 14.9 × 16.1 × 11.2 in

### Middle Tier

Dim 362×395×210 mm 13.9×16.1×7.5 in

### Lower Tier

Dim  $329 \times 395 \times 90 \text{ mm}$  $13 \times 16.1 \times 3.5 \text{ in}$ 



### Rustic Narrow Oak Three-Tier Stand

RU\_476\_H

Mat Oak, Oiled

### **Upper Tier**

Dim 197.5 × 395 × 330 mm 7.8 × 15.6 × 13 in

### Middle Tier

Dim 169.5 × 395 × 210 mm 6.7 × 15.6 × 8.3 in

### Lower Tier

 $\begin{array}{ccc} \textbf{Dim} & 141.5 \times 395 \times 90 \text{ mm} \\ & 5.6 \times 15.6 \times 3.5 \text{ in} \end{array}$ 

MOQ 1



### Rustic Mini Oak Three-Tier Stand

RU\_476\_G •

Mat Oak, Oiled

Upper Tier

Dim 280×280×220 mm 11×11×8.7 in

### Middle Tier

Dim 252×280×140 mm 10×11×5.5 in

### Lower Tier

Dim 224×280×60 mm 8.8×11×2.3 in

**MOQ** 1





### Rustic Oak Five-Tier Floor Stand

RU\_476\_E

Mat Oak, Oiled

Dim 550×550×1800 mm 21.7×21.7×70.9 in

Note Assembly required

### Rustic Oak Two-Tier Counter Stand

RU\_476\_F

Mat Oak, Oiled

Dim 336×450×600 mm 23.6×13.2×17.3 in

Note Assembly required



Denotes 'Gold' product
 FOOD & BEVERAGE / BUFFET / RUSTIC / 75

# Rustic Bread Baskets, Risers & Trays

Formed of solid oak, Rustic bread baskets, risers and trays have been intelligently-designed to present fine fresh breads and pastries on the dining table or buffet stand.



### Rustic Small Oak Deli Style Tray

RU\_223\_E

Mat Oak, Unoiled

 $\begin{array}{cc} \textbf{Dim} & 330\times330\times50 \text{ mm} \\ & 13\times13\times2 \text{ in} \end{array}$ 

MOQ 1

### Rustic Medium Oak Deli Style Tray

RU\_223\_F

Mat Oak, Unoiled

400×300×60 mm 15.7×11.8×2.4 in

MOQ

### Rustic Large Oak Deli Style Tray

RU\_223\_G

Mat Oak, Unoiled

im 500×300×188 mm 19.7×11.8×7.4 in

MOQ



### Rustic Large Oak Box Riser

RU\_334\_B

Mat Oak, Unoiled

Dim  $200 \times 200 \times 200 \text{ mm}$  $7.9 \times 7.9 \times 7.9 \text{ in}$ 

**100** 1

Note Cube risers can also be turned over to



### Rustic Small Oak Box Riser

RU\_334\_A

Mat Oak, Unoiled

150×150×150 mm 5.9×5.9×5.9 in

MOQ

Note Cube risers can also be turned over to



Handmade from carefully-selected, solid hardwoods, each patisserie riser enables beautiful pastry display. Inspired by the robust horizontal forms of Le Corbusier's architecture, our patisserie risers offer stackable configurations.



### Large Oak Patisserie Riser

BO\_BBOL•

Dim 210×210×170 mm 8.3×8.3×6.7 in



### Medium Oak Patisserie Riser

BO\_BBOM •

Dim 210 × 210 × 140 mm 8.3 × 8.3 × 5.5 in



### Small Oak Patisserie Riser

BO\_BBOS•

Mat Oak, Oiled

Dim 210×210×100 mm 8.3×8.3×3.9 in



### Long Oak Patisserie Riser

BO\_BBORL•

Mat Oak, Oiled

400×210×80 mm 15.7×8.3×3.1 in



The Patisserie Grand collection is carved of solid oak and walnut, selected for their grain beauty.



### Tall Oak Patisserie Grand

BO\_BB006

 $\begin{array}{ll} \textbf{Mat} & \text{Oak, Oiled} \\ \\ \textbf{Dim} & 325 \times 325 \times 180 \text{ mm} \\ & 12.7 \times 12.7 \times 7 \text{ in} \\ \end{array}$ 

MOO 1



### Mid Oak Patisserie Grand

BO\_BB004

Mat Oak, Oiled

Dim 325 × 325 × 115 mm
12.7 × 12.7 × 4.5 in

MOQ



### Low Oak Patisserie Grand

BO\_BB002

Mat Oak, Oiled

Dim 325×325×80 mm 12.7×12.7×3.1 in

MOQ



### Tall Long Oak Patisserie Grand

BO\_BB005

 $\begin{array}{ll} \textbf{Mat} & \text{Oak, Oiled} \\ \\ \textbf{Dim} & 530 \times 325 \times 115 \text{ mm} \\ & 20.8 \times 12.7 \times 4.5 \text{ in} \\ \end{array}$ 

**MOQ** 1



### Mid Long Oak Patisserie Grand

BO\_BB003

Mat Oak, Oiled

 $\begin{array}{ccc} \textbf{Dim} & 530 \times 325 \times 80 \text{ mm} \\ & 20.8 \times 12.7 \times 3.1 \text{ in} \end{array}$ 

**MOQ** 1



### Low Long Oak Patisserie Grand

BO\_BB001

Mat Oak, Oiled

Dim  $530 \times 325 \times 40 \text{ mm}$  $20.8 \times 12.7 \times 1.5 \text{ in}$ 

**MOQ** 1



### Tall Walnut Patisserie Grand

BO\_BB012

Mat Walnut, Oiled

Dim 325×325×180 mm 12.7×12.7×7 in

MOQ 1



### Mid Walnut Patisserie Grand

BO\_BB011

Mat Walnut, Oiled

Dim 325×325×115 mm 12.7×12.7×4.5 in

MOQ 1



### Low Walnut Patisserie Grand

BO\_BB010

Mat Walnut, Oiled

Dim 325×325×80 mm 12.7×12.7×3.1 in

**1 DON** 



### Tall Long Walnut Patisserie Grand

BO\_BB009

Mat Walnut, Oiled

Dim 530×325×115 mm 20.8×12.7×4.5 in

MOQ 1



### Mid Long Walnut Patisserie Grand

BO\_BB008

Mat Walnut, Oiled

 $\begin{array}{ccc} \textbf{Dim} & 530 \times 325 \times 80 \text{ mm} \\ & 20.8 \times 12.7 \times 3.1 \text{ in} \end{array}$ 

**MOQ** 1




### Low Long Walnut Patisserie Grand

BO\_BB007

Mat Walnut, Oiled

 $\begin{array}{ccc} \textbf{Dim} & 530 \times 325 \times 40 \text{ mm} \\ & 20.8 \times 12.7 \times 1.5 \text{ in} \end{array}$ 

**MOQ** 1





• Denotes 'Gold' product FOOD & BEVERAGE / BUFFET / PATISSERIE / 81

# **Patisserie Three Step Riser**

The discreet profiles of the Three Step Riser provide an elegant, expandable display solution. Easily configured into a stepped display or into beautiful geometric shapes to suit any presentation.



### Oak Three-Step Riser

BO\_BBTS •

Mat Oak, Oiled

Lower Step:

Dim 300×250×24 mm 11.8×9.8×0.9 in

Middle Step:

Dim 342×250×53 mm 13.4×9.8×2 in

Upper Step:

Dim 400×250×90 mm 15.7×9.8×3.5 in









Denotes 'Gold' product
 FOOD & BEVERAGE / BUFFET / PATISSERIE / 83

# **Cake Stands**

A fresh, elegant take on a classic product with signature Craster twists. Organically shaped and turned from solid oak and walnut, our range of cake stands can be used with our glass cloches for covered display.



### Large Oak Cake Stand

BU\_CS007 •

Mat Oak, Matt Lacquer

Dim 320ø×210 mm 12.6ø×8.2 in

MOQ 1



### Medium Oak Cake Stand

BU\_CS006 •

Mat Oak, Matt Lacquer

Dim 320ø×136 mm 12.6ø×5.3 in

**MOQ** 1



Small Oak Cake Stand

BU\_CS005

Mat Oak, Matt Lacquer

Dim 157ø×80 mm 6.1ø×3.1 in

**ио**Q 1



### Large Walnut Cake Stand

BU\_CS003 •

Mat Walnut, Matt Lacquer

Dim 320ø×210 mm
12.6ø×8.2 in

MOQ 1



### Medium Walnut Cake Stand

BU\_CS002 •

Mat Walnut, Matt Lacquer

Dim 320ø×136 mm 12.6ø×5.3 in

MOQ 1



### Small Walnut Cake Stand

BU\_CS001

Mat Walnut, Matt Lacquer

Dim 157ø×80 mm 6.1ø×3.1 in

**MOQ** 1



### Large Glass Cloche

BU\_GC001 •

Mat Glass

Dim 296ø×145 mm 11.6ø×5.7 in

MOQ 1

Note Compatible with Large and Medium Cake Stands, Tilt Plinths



### Small Glass Cloche

BU\_GC002 •

Mat Glass

Dim 140ø×106 mm 5.5ø×4.1 in

MOQ 1

Note Compatible with Small and Small Drum Cake Stands



Denotes 'Gold' product

# **Olive Wood Bowls**

Our olive wood bowls have a special and vivid grain structure, making each piece unique.

Every bowl is shaped from a new piece of wood; despite our meticulous drying process, cracks can occasionally appear in the wood due to the specific nature of these natural products.



### Large Olive Wood Bowl

BW\_307\_D

 Mat
 Oiled Olive Wood

 Dim
 300∅ × 115 mm

 11.8∅ × 4.5 in

MOQ

Note Due to the natural variations in olive wood, bowl sizes may vary significantly and exact dimensions cannot be guaranteed.



FOOD & BEVERAGE / BUFFET / OLIVE WOOD / 85

### Small Olive Wood Bowl

BW\_OBS

Mat Oiled Olive Wood

Dim 115ø×38 mm 4.5ø×1.5 in

MOQ 1

Note Due to the natural variations in olive wood, bowl sizes may vary significantly and exact dimensions cannot be guaranteed.



### Large Olive Wood Rustic Bowl

BW\_RBO

Mat Oiled Olive Wood

280ø×180 mm 11ø×7 in

MOD 1

Note Due to the natural variations in olive wood, bowl sizes may vary significantly and exact dimensions cannot be guaranteed.



### Small Olive Wood Rustic Bowl

BW\_RBOS

Mat Oiled Olive Wood

240ø×185 mm 9.4ø×7.3 in

MOQ 1

Note Due to the natural variations in olive wood, bowl sizes may vary significantly and exact dimensions cannot be guaranteed.





Made from solid hardwoods, our modern, cicchetti, charcuterie and canapé boards offer solutions for dining and food presentation with elevated signature Craster aesthetics.



### Large Oak Modern Board

BO\_CMOL

Mat Oak, Oiled

Dim 350×350×25 mm 13.7×13.7×1 in

### Medium Oak Modern Board

BO\_CMOM

Mat Oak, Oiled

Dim 300×300×25 mm 11.8×11.8×1 in

### Small Oak Modern Board

BO\_CMOS

Mat Oak, Oiled

Dim 200×200×20 mm 7.9×7.9×0.8 in



### Oak Modern Board with Etched Recess

BO\_CMORF

Mat Oak, Oiled

Dim  $340 \times 220 \times 25 \text{ mm}$  $13.3 \times 8.6 \times 1 \text{ in}$ 

Note Compatible with Small Pots and Shaker



### Large Long Oak Modern Board

BO\_CMROL

Mat Oak, Oiled

Dim 120 × 400 × 20 mm 4.7 × 15.7 × 0.8 in

### Small Long Oak Modern Board

BO\_CMROS

Mat Oak, Oiled

Dim  $120 \times 370 \times 20 \text{ mm}$  $4.7 \times 14.6 \times 0.8 \text{ in}$ 

MOQ 1



### Oak Steak Plate


BO\_SPOM

Mat Oak, Oiled

 $\begin{array}{ccc} \textbf{Dim} & 340 \times 220 \times 30 \text{ mm} \\ & 13.5 \times 8.6 \times 1.2 \text{ in} \end{array}$ 

Note Compatible with Small Pots and Shaker





FOOD & BEVERAGE / TABLE TOP / BOARDS / 91 • Denotes 'Gold' product

# **Cicchetti Boards**

Ideal for pizzas, finger foods and sharing platters, the Cicchetti Boards take inspiration from the cuisine of Veneto.



### Oak Teardrop Cicchetti Board

BO\_CC001

Mat Oak, Oiled Dim  $350 \times 350 \times 18 \text{ mm}$  $13.7 \times 13.7 \times 0.7 \text{ in}$ 



BO\_CC005

Mat Oak, Oiled Dim  $350 \times 459 \times 18 \text{ mm}$  $13.7 \times 18 \times 0.7 \text{ in}$ 

MOQ 1



### Small Rectangular Oak Cicchetti Board with Handle

BO\_CC006

Mat Oak, Oiled

Dim 313×170×18 mm 12.3×6.6×0.7 in

**MOQ** 1



### Large Rectangular Oak Cicchetti Board with Handle

BO\_CC007

Dim 530×140×18 mm 20.8×5.5×0.7 in

**MOQ** 1



### Large Rectangular Oak Cicchetti Board

BO\_CC004

Mat Oak, Oiled

MOQ 1

Dim 505×200×18 mm 19.9×7.9×0.7 in

### Small Rectangular Oak Cicchetti Board

BO\_CC003

Mat Oak, Oiled

Dim 350×155×18 mm 13.7×6.1×0.7 in



### Square Oak Cicchetti Board

BO\_CC002

Mat Oak, Oiled

Dim 350×350×18 mm 13.7×13.7×0.7 in

92 / FOOD & BEVERAGE / TABLE TOP / BOARDS FOOD & BEVERAGE / TABLE TOP / BOARDS 93

# **Presentation Boards**

Cut from robust oak, these Presentation Boards are ideal for casual canapé display.





### Large Oak Paddle Board

BO\_PBOL

Mat Oak, Oiled

Dim  $510 \times 200 \times 18 \text{ mm}$  $20 \times 7.9 \times 0.7 \text{ in}$ 

MOQ

### Medium Oak Paddle Board

BO\_PBOM

Mat Oak, Oiled

Dim 350×190×18 mm

 $13.7 \times 7.4 \times 0.7$  in

MOQ 1

### Small Oak Paddle Board

BO\_PBOS Mat Oak, Oiled

Dim 335×225×18 mm 13.1×8.8×0.7 in

10Q 1



### Large Oak Charcuterie Board

BO\_CMCHBL

Mat Oak, Oiled

Dim 500×200×15 mm

19.7×7.9×0.6 in

mod 1

### Medium Oak Charcuterie Board

BO\_CMCHBM

Mat Oak, Oiled

Dim 350×190×15 mm 13.8×7.5×0.6 in

1,

# Background Marker Touch Up & Mineral Oil

Our pure mineral oil provides protection, retaining the wood's natural colour and character while prolonging the life of your board. The oil is clear, tasteless, odourless and food safe, making it ideal for use on wooden items including bowls, risers and utensils. It can also be used on slate or stone.

Mineral oil can be applied with a folded kitchen paper towel.





### Pure Mineral Oil Bottle, 500 ml

PC\_M01500

Mat Mineral Oil

Dim 52×118×500 mm 2×4.6×19.7 in



### Background Marker Touch Up

PC\_TUMPO

Colour Medium Oak

MOQ 1

PC\_TUMPW

Colour Dark Walnut

oo 1

PC\_TUMPM

Colour Mahogany

**Q** 1

PC\_TUMPB

Colour Black

MOQ 1



Denotes 'Gold' product
 FOOD & BEVERAGE / TABLE TOP / BOARDS / 95

# **Canapé Plinths**

Elegantly-crafted walnut plinths feature scroll edges for easy handling and a smooth surface for elegant canapé presentation. These plinths are delightful as part of a large service or on their own to carry single-serve cuisine.



### Large Walnut Canapé Plinth

BO\_316\_D

Mat Walnut, Oiled

Dim 530 × 320 × 30 mm
20.8 × 12.6 × 1.1 in

MOQ 1



### Medium Walnut Canapé Plinth

BO\_316\_C

Mat Walnut, Oiled

Dim 300×300×30 mm
11.8×11.8×1.1 in

MOQ 1



### Small Walnut Canapé Plinth

B0\_316\_B •

Mat Walnut, Oiled

Dim 310 × 155 × 30 mm
12.2 × 6.1 × 1.1 in

**MOQ** 1



### Long Walnut Canapé Plinth

BO\_316\_E

Mat Walnut, Oiled

Dim 560×150×30 mm 22×5.9×1.1 in

22×5.9×1.1



FOOD & BEVERAGE / TABLE TOP / POTS / 97 • Denotes 'Gold' product

# **Chip Pots**

Made from solid spun metal, with a brushed copper or brass colour exterior, these pots are ideal for single-serve portions and add warmth and material interest to the dining table.

Pots are dishwasher safe.



### Large Copper Chip Pot

CP\_CS003

Mat Copper PVD and Stainless Steel

Dim 100ø×100 mm 3.9ø×3.9 in



### Medium Copper Chip Pot

CP\_CS002

Mat Copper PVD and Stainless Steel

Dim 85ø×85 mm 3.3ø×3.3 in

**Vol** 330 ml 11 oz **MOQ** 1



### Small Copper Chip Pot

Mat Copper PVD and Stainless Steel

Dim 66ø×66 mm 2.6ø×2.6 in **vol** 150 ml

CP\_CS001

**MOQ** 1



### Mini Copper Chip Pot

RP\_CS000

Mat Copper PVD and Stainless Steel

Dim 58ø×38 mm 2.3ø×1.5 in

**vol** 100 ml 3.4 oz **MOQ** 1



### Large Brass Chip Pot

CP\_BS003

Mat Brass PVD and Stainless Steel

Dim 100ø×100 mm 3.9ø×3.9 in

**MOQ** 1



# Medium Brass Chip Pot

CP\_BS002

Mat Brass PVD and Stainless Steel

Dim 85ø×85 mm 3.3ø×3.3 in

**vol** 330 ml 11 oz **MOQ** 1



## Small Brass Chip Pot

CP\_BS001

Mat Brass PVD and Stainless Steel


Dim 66ø×66 mm

**vol** 150 ml

MOQ 1



2.6ø×2.6 in



RP\_BS000

Mat Brass PVD and Stainless Steel

3.4 oz MOQ 1



Dim 58ø×38 mm 2.3ø×1.5 in



# **Shaker**

Made from fine Scandinavian Aeroply in the tradition of the 19th century American Shaker community, this range, finished with miniature copper nails, provides chefs with a wonderfully versatile new material.

Ideal to present all manner of dry foods for single-serve, from chips to grissini sticks and bar snacks, both in gathering spaces and in guest rooms, Shaker's aesthetic is elegant and understated across a property.



### **Shaker Large Frites Pot**

SH\_630\_D •

Mat Birch Stained Black

Dim 100ø×100 mm  $3.9 \text{ø} \times 3.9 \text{ in}$ 

MOQ 1



### **Shaker Medium Frites Pot**

SH\_SR002

Mat Birch Stained Black

Dim 85ø×85 mm  $3.3 \text{ø} \times 3.3 \text{ in}$ 

MOQ 1



Shaker Small Frites Pot

SH\_SR001

Mat Birch Stained Black

Dim 66ø×66 mm 2.6ø×2.6 in

Note Compatible with Modern Oak Board with Etched



### Shaker Conical Bread Basket

SH\_SR006

Mat Birch Stained Black

Dim 190×166×70 mm  $7.5 \times 6.5 \times 2.8$  in



### Shaker Large Oval Bread Basket

SH\_SR005

Mat Birch Stained Black

Dim 190×166×70 mm  $7.5 \times 6.5 \times 2.8 \text{ in}$ 

**MOQ** 1



### Shaker Small Oval Bread Basket

SH\_SR009

Mat Birch Stained Black

Dim 140×120×70 mm  $5.5 \times 4.7 \times 2.8$  in



### Shaker Lidded Bread Basket

SH\_454\_A

Mat Birch Stained Black

Dim 170ø×105 mm 6.7ø×4.1 in

MOQ 1



### Shaker Baguette Tube

SH\_SR007

Mat Birch Stained Black

**Dim** 122ø×200 mm 4.8ø×7.9 in



### Shaker Grissini Bread Basket

SH\_SR004

Mat Birch Stained Black











# **Trays**

Craster's origins. Lightweight yet durable, our range of tray styles, with and without legs, are ideal for in-room dining and breakfast in bed. Breakfast preparation racks and tray stands are available to complete in-room food and beverage offering.

Our Trays are available as standard in the materials noted per design. For bespoke materials, or sizes, please contact your sales rep. All custom designs are subject to an MOQ of 96 units.



### Rectangular Modern Tray

TA\_CMML •

Mat Mahogany, Lacquered

TA\_CMOL •

Mat Oak, Lacquered

TA\_CMBOL •

Mat Black, Lacquered

Dim 600×400×40 mm

Note Fits: TO\_GNL12 / TO\_GNL2



### Square Modern Tray

TA\_CMMM

Mat Mahogany, Lacquered

TA\_CMOM

Mat Oak, Lacquered

 $\textbf{Dim} \quad 400 \times 400 \times 40 \text{ mm}$ 15.7×15.7×1.6 in



### Modern Tray with Steel Handles

TA\_CMSSM

Mat Mahogany, Lacquered

TA\_CMSSO

Mat Oak, Lacquered

TA\_CMSSBO

Mat Black, Lacquered

Dim 626×400×40 mm 24.6×15.7×1.6 in

Note Fits: TO\_GNL12 / TO\_GNL24



### Large Classic Butler Tray

TA\_BUTML •

Mat Mahogany, Lacquered

TA\_BUTWL

Mat Walnut, Lacquered

Dim 610 × 405 × 69 mm 24 × 15.9 × 2.7 in

Note Fits: TO\_GNL12 / TO\_GNL24



### Mahogany Jersey Butler Tray

TA\_JERML

Mat Mahogany, Lacquered Dim 610 × 444 × 57 mm

24×17.4×2.2 in MOQ



### Mahogany Self-Service Tray

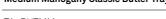
TA\_SELML

Mat Mahogany, Lacquered Dim 640×445×38 mm

25.2×17.5×1.5 in

MOQ 1

### Medium Mahogany Classic Butler Tray



TA\_BUTMM

Mat Mahogany, Lacquered

468×303×69 mm 18.4×11.9×2.7 in

### **Materials and Colours**









Mahogany






104 / FOOD & BEVERAGE / IN-ROOM DINING / TRAYS

### • Denotes 'Gold' product

### FOOD & BEVERAGE / IN-ROOM DINING / FOLDING TRAY TABLE / 105

# **Trays**

Craster trays provide light and yet sturdy serving surfaces that will accommodate both traditional English and Continental breakfasts. Legs are perfectly designed to lock when folded and also when extended.





### Modern Breakfast Tray with Legs

TA\_ML001

Mat Stained Wenge

Open

Dim 626 × 400 × 285 mm 24.6 × 15.7 × 11.2 in

Closed

Dim 626 × 400 × 73 mm 24.6 × 15.7 × 2.9 in

MOQ



### Classic Breakfast Tray with legs

TA\_BTW

Mat Walnut, Lacquered

Open

Dim 600 × 450 × 304 mm 23.6 × 17.7 × 12 in

Closed

Dim  $600 \times 450 \times 92 \text{ mm}$  $23.6 \times 17.7 \times 3.6 \text{ in}$ 

10Q 1

,

### **Butler Tray Stand**

SR\_BTSM

Mat Mahogany, Lacquered

SR\_BTSB0

Mat Black, Lacquered

SR\_BTSW

Mat Walnut, Lacquered

Dim 565 × 355 × 715 mm 22.2 × 14 × 28.1 in

MOQ

Note Fits: All trays except for Medium Classic Butler Tray and Square Modern Tray



### Single Steel Tray Racks

TO\_GNL12

Mat Powder Coated Steel

Dim 690×478×1674 mm

27.1×18.8×65.9 in

### Double Steel Tray Racks

TO\_GNL24

Mat Powder Coated Steel

 $\begin{array}{cc} \textbf{Dim} & 1355 \times 478 \times 1674 \text{ mm} \\ & 53.3 \times 18.8 \times 65.9 \text{ in} \end{array}$ 

1

Note Fits: TA\_CMML / TA\_CMBOL / TA\_ CMOL / TA\_CMSSBO / TA\_BUTML / TA\_BUTML / TA\_BUTOL Clearance between runners is 120 mm / 4.7 in Fits fully prepared Room Service

# **Folding Tray Table**

Designed as a contactless delivery solution for In-Room Dining, Poolside Service and Lounge or Restaurant table extension. The versatile Folding Tray Table has powerful magnets that connect it to the base and can easily detach for ease of storage. Available with locking magnets in Tall or without in Tall or Short sizes.





### Folding Tray Table, Tall – Locking

SET\_LT\_WN002

Mat Walnut, Lacquered

Dim 400 × 600 × 749 mm 15.8 × 23.6 × 29.5 in

MOQ 1



### Folding Tray Table, Tall - Non-locking

SET\_FT\_WN002

Mat Walnut, Lacquered

Dim 400 × 600 × 749 mm 15.8 × 23.6 × 29.5 in

**MOQ** 1



Folding Tray Table, Short - Non-locking

SET\_FT\_WN001

Mat Walnut, Lacquered

Dim 400×600×459 mm 15.8×23.6×18.1 in

0.0 / 20.0 /

Watch the Video



106 / FOOD & BEVERAGE / IN-ROOM DINING / WAVE TRAY

# **Wave Tray**

Understated elegance complements the underlying innovation behind the Wave Tray. Designed with a robust non-slip rubber over moulding, the tray surface will never peel, meaning reduced replacements and a dishwasher safe, hard-performing finish. The tray's miniature locating feet are intelligently engineered to allow for aeration when stacked, with no water build up or residue, enabling reduced maintenance and a consistent, high-quality experience.





### Wave Tray

TA\_SGW Mat ABS

460 × 318 × 25 mm

Note Features: Anti-slip functionality

# **Classic And Service Trolleys**

Available with or without folding sides, our durable trolleys feature a reinforced frame and are ideal for front-of-house service. Custom glass inserts are available upon request.





### **Trolley with Folding Sides**

TO\_LDTBLK

MOQ 1

TO\_LDT

MOQ 1

Dim  $1922 \times 585 \times 954 \text{ mm}$ 75.7 × 23 × 37.5 in

Note Fits: Craster Service Trays Features: Rubber Bumpers, Locking Castors, Brushed Stainless Steel Handle



### **Black Service Tray Trolley**

TO\_LDTBNF

**MOQ** 5

TO\_LDTNF

Mat Oak, Lacquered

**MOQ** 5

Dim 1075 × 585 × 954 mm 42.3 × 23 × 37.5 in

Note Fits: Craster Service Trays Features: Rubber Bumpers, Locking Castors, Brushed Stainless Steel Handle



### Black Modern Tray Trolley

TO\_CTTOB

Mat Black, Lacquered

MOQ 1

**MOQ** 5

TO\_CTTO

Mat Oak, Lacquered

Dim 915×535×959 mm  $36 \times 21 \times 37.8 \text{ in}$ 

Note Fits: Craster Modern Trays Features: Rubber Bumpers, Locking Castors, Brushed Stainless Steel Handle Assembly required





# Line Table


Line is a unique folding table solution at the fore of space design. The lightweight, hygienic tops and compact folding leg system combine to offer advances in the evolution of linenless table design.


Line Table pairs operational innovation in intuitive, single-person setup and hygienic surfaces with a residential, discreet aesthetic.


Watch the Video



112 / CONFERENCE & EVENTS / LINE TABLE







### Intuitive Set-Up

Intuitive locking system and ergonomic grip for seamless set-up, breakdown and changeover.

No tools required.

### Wipe-Clean Hygiene

Each table features an intuitive locking system, with ergonomic grip for single-person seamless set-up, breakdown and change over. ISO 22196 compliant laminate tops offer wipe-clean ease.

### Compact Storage

Legs collapse to 42mm (1.7 inches), with tops slotting underneath on the trolley for class-leading storage density back-of-house.



114 / CONFERENCE & EVENTS / LINE TABLE

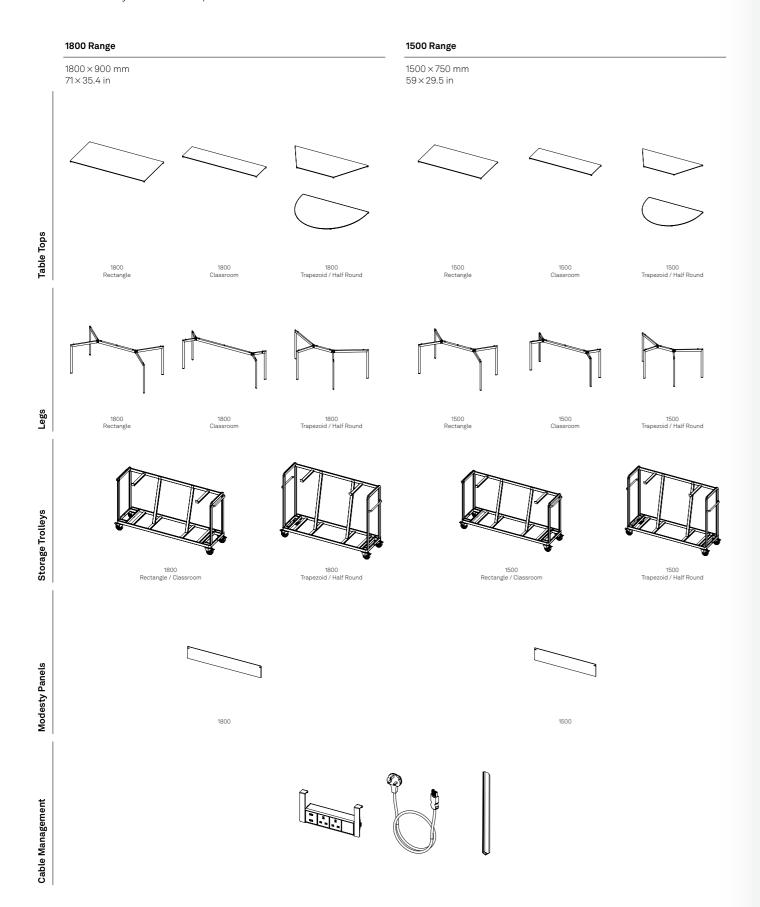
CONFERENCE & EVENTS / LINE TABLE

# **Line Table System**

The Line Table System is available in two sizes – 1800mm and 1500mm – and in four different shapes – rectangular, classroom, trapezoid and half round – to create various configurations to suit any space requirement.

Line consists of five different elements: table tops, legs, modesty panels (optional), cable management (optional) and trolleys. Also available in dimensions  $1800 \times 600$  mm and  $1500 \times 600$  mm.

Please contact your Craster representative for further information.









# **Line Table Tops**

Line Table top sizes and shapes are shown below. Table top finish customisation is available – see below for options. Also available in dimensions  $1800 \times 600$  mm and  $1500 \times 600$  mm. Please contact your Craster representative for further information.



### Line 1800 Rectangle Top

CB\_TR1890 (\*B11, \*B13, \*D15, \* B42, \*D45, \*B01)

Mat HPL, PU Edge

Dim 1800×900×25 mm 71×35.4×1 in

**MOQ** 10



### Line 1800 Classroom Top

CB\_1C1845 (\*B11, \*B13, \*D15, \* B42, \*D45, \*B01)

Mat HPL, PU Edge

Dim 1800 × 450 × 25 mm
71 × 17.7 × 1 in

**MOQ** 10



### Line 1800 Trapezoid Top

CB\_TT1890 (\*B11, \*B13, \*D15, \* B42, \*D45, \*B01)

 Mat
 HPL, PU Edge

 Dim
 1800 × 780 × 25 mm

 71 × 30.7 × 1 in

**MOQ** 10



### Line 1800 Half Round Top

CB\_TH1890 (\*B11, \*B13, \*D15, \* B42, \*D45, \*B01)

Mat HPL, PU Edge

Dim 1800×900×25 mm

71×35.4×1 in

**MOQ** 10



### Line 1500 Rectangle Top

CB\_TR1575B01

Mat Érable HPL, Black PU Edge

MOQ 1

CB\_TR1575 (\*B11, \*B13, \*D15, \* B42, \*D45)

Mat HPL, PU Edge

**MOQ** 10

 $\begin{array}{ccc} \textbf{Dim} & 1500 \times 750 \times 25 \text{ mm} \\ & 59 \times 29.5 \times 1 \text{ in} \end{array}$ 



### Line 1500 Classroom Top

CB\_TC1545B01

Mat Érable HPL, Black PU Edge

**MOQ** 1

CB\_TC1545 (\*B11, \*B13, \*D15, \* B42, \*D45)

Mat HPL, PU Edge

**MOQ** 10

Dim 1500 × 450 × 25 mm 59 × 17.7 × 1 in



### Line 1500 Trapezoid Top

CB\_TT1575 (\*B11, \*B13, \*D15, \* B42, \*D45, \*B01)

Mat HPL, PU Edge

Dim 1500 × 650 × 25 mm 59 × 25.6 × 1 in

**MOQ** 10



### Line 1500 Half Round Top

CB\_TH1575

(\*B11, \*B13, \*D15, \* B42, \*D45, \*B01)

 Mat
 HPL, PU Edge

 Dim
 1500 × 750 × 25 mm

59×29.5×1 in

MOQ 10





B11 Tobacco + Black



B13 Light Walnut + Black



D15 Acacia + Grev



**B42** Dark Marble +



**D45** White Marble + Grey



**B01** Érable + Black



# **Line Table Legs**

Line Table legs are shown in Black (B00) below. Table leg finish customisation is available – see below for options.



### Line 1800 Rectangle Legs

CB\_LR1890 (\*B00, \*D00)

Mat Powder Coated Steel

Dim 1800×900×722 mm 71×35.4×28.4 in

Dim 2174×42×722 mm 85.6×1.7×28.4 in

**moq** 20

Note Fits: 1800 Rectangle products



### Line 1800 Classroom Legs

CB\_LC1845 (\*B00, \*D00) Mat Powder Coated Steel

Dim 1800×450×722 mm 71×17.7×28.4 in

Folded

Dim 1987 × 42 × 722 mm 78.2 × 1.7 × 28.4 in

**MOQ** 20

Note Fits: 1800 Classroom products



### Line 1800 Trapezoid / Half Round Legs

CB\_LT1890 (\*B00, \*D00) Mat Powder Coated Steel

Dim 1800×780×722 mm 71×30.7×28.4 in

Folded

Dim 1993 × 42 × 722 mm 78.5 × 1.7 × 28.4 in

**MOQ** 20 Note Fits: 1800 Trapezoid products



### Line 1500 Rectangle Legs

CB\_LR1575B00

Mat Black Powder Coated Steel

CB\_LR1575D00

Mat Grey Powder Coated Steel

**MOQ** 20 Open

 $\textbf{Dim} \quad 1500 \times 750 \times 722 \, \text{mm}$ 59 × 29.5 × 28.4 in

Folded

Dim 1812×42×722 mm 71.3×1.7×28.4 in

Note Fits: 1500 Rectangle products



### Line 1500 Classroom Legs

CB\_LC1545B00

Mat Black Powder Coated Steel

CB\_LC1545D00

Mat Grey Powder Coated Steel

**MOQ** 20

Open

Dim 1500×450×722 mm 59×17.7×28.4 in

Folded

Dim 1687×42×722 mm 66.4×1.7×28.4 in

Note Fits: 1500 Classroom products



### Line 1500 Trapezoid / Half Round Legs

CB\_LT1575 (\*B00, \*D00)

Mat Powder Coated Steel Open

Dim 1500×650×722 mm  $59 \times 25.6 \times 28.4 \text{ in}$ 

Folded

Dim 1658×42×722 mm

**MOQ** 20

Note Fits: 1500 Trapezoid products

### Legs







Grey





CONFERENCE & EVENTS / LINE TABLE / 121 • Denotes 'Gold' product

# **Line Modesty Panels**

Line Table modesty panels are shown in Black (B00) below. Modesty panel customisation is available – see below for options.



### Line 1800 Rectangle / Classroom Modesty Panel

CB\_MRCF5 (\*B00, \*D00)

Dim 1686×280×10 mm 66.4×11×0.4 in



### Line 1500 Rectangle / Classroom Modesty Panel

CB\_MRBE5 (\*B00, \*D00)

 $\begin{array}{ccc} \textbf{Dim} & 1386 \times 280 \times 10 \text{ mm} \\ & 54.6 \times 11 \times 0.4 \text{ in} \end{array}$ 

**MOQ** 40

### **Modesty Panel**





# **Line Cable Management**

Line Table power units have been designed to fit discreetly beneath tables, with a subtle cable management sleeve to reduce trip hazards and unsightly wires. Equipped with male and female sockets, each unit can be daisy chained together, with magnetic clips provided to channel cables discreetly along table frames. Intelligently-designed USB A and C outlets for mobile and laptop charging may be toggled in and out and replaced without affecting adjacent sockets.

Available in North American, EU (Schuko), UK/IRL and Japanese sockets as standard. Other regional sockets available upon request.



### Line Under Desk Power Set

CB\_PSUK

Note 2 plugs, A+C USB port Includes 1×1.5 Metres cable, 1× cable sleeve

CB\_PDUK

Includes 1× daisy chain cable, 5× magnetic clips.

Available in regional options



### Line Cable Management Sleeve

CB\_CAAA6B00

Mat Rigid UPVC

Dim 57×27×658 mm 2.2×1.1×25.9 in

122 / CONFERENCE & EVENTS / LINE TABLE

### CONFERENCE & EVENTS / LINE TABLE / 123

# **Materials and Colours**

Line Table tops are made from HPL with a durable Reef edge; table legs are available in complementing colours. Craster recommends the material and colour selection below. Bespoke options are available upon request.

Our standard top comes as Erable and Black (B01). For bespoke colours, the minimum order quantity is 36 units.

### Table Tops And Edge







B13

Light Walnut + Black



D15 Acacia + Grey



White Marble +

**B42** Dark Marble + Black



**B01** Érable + Black

### Legs







### **Modesty Panel**









### Line 1800 Rectangle - B11 Tobacco + Black



### Line 1800 Classroom - D15 Acacia + Grey



### Line 1800 Trapezoid-D45 White Marble + Grey



Line 1800 Half Round – B11 Tobacco + Black



### Line 1500 Rectangle – B13 Light Walnut + Black



Line 1500 Classroom-B42 Dark Marble + Black



Line 1500 Trapezoid-B01 Érable + Black



Line 1800 Rectangle – B13 Light Walnut + Black





• Denotes 'Gold' product CONFERENCE & EVENTS / LINE TABLE / 125

# **Line Trolleys**

Line Table trolleys conveniently store 8 tops and legs, enabling the Line System's convenient transport before and after changeover.



### Line 1800 Rectangle / Classroom Trolley

CB\_SRCA3B00

Dim 2339×550×1210 mm 92×21.6×47.6 in

Note Each Trolley can fit 8 tops and legs



### Line 1800 Trapezoid / Half Round Trolley

CB\_STCF3B00

Dim 2158 × 550 × 1385 mm 84.9 × 21.6 × 54.5 in

Note Each Trolley can fit 8 tops and legs



### Line 1500 Rectangle / Classroom Trolley

CB\_SRBA3B00

Mat Mild Steel

Dim 1977×550×1060 mm 77.8×21.6×41.7 in

Note Each Trolley can fit 8 tops and legs



### Line 1500 Trapezoid / Half Round Trolley

CB\_STBE3B00

Mat Mild Steel

1823 × 550 × 1310 mm 71.8 × 21.6 × 51.6 in

Note Each Trolley can fit 8 tops and legs



# **Link Table**

Introducing the Link Table System, a sleek events and display table for the F&B and C&E space. Intelligently designed for intuitive setup, Link has been engineered for flexible configurations.

Forged to support socially-distant cuisine services or lingering points, the Link range has been designed to complement our Line system for a seamless aesthetic across and between spaces.

With a slender elliptical leg profile and central folding mechanism for easy storage, Link pairs with Line beautifully in front of house presentation and minimises back of house storage.


There are three table heights (1100, 900 and 740 mm) with options of toughened glass or HPL tops.

# **Link Table System**

The innovative Link Table System blends front-of-house poise with back-of-house functionality in a beautiful concept. Available in three shapes - rectangular, round and square - Link tables can be combined with different height legs to create nesting arrangements.

Select a shape and material for the top and finish by choosing a leg height (short, medium, tall).

800 Range	
600 × 800 mm 3 × 31.5 in	1130ø / 800 × 800 mm 44.5ø / 31.5 × 31.5 in
800 Rectangle	800 Round / Square
	800 Short
800 Medium	800 Medium
A	800 Tall



130 / CONFERENCE & EVENTS / LINK TABLE CONFERENCE & EVENTS / LINK TABLE / 131 • Denotes 'Gold' product

# **Link Reef Edge Table Tops**

A highly resistant innovation, the Reef table top edge ensures longevity in the aesthetic and operation of Conference and Events ranges. The protective Reef edge offers the perfect solution for frequent setup, breakdown and back-of-house storage. Combined with laminate tops, Reef edges provide an unparalleled ease of care.

Our other HPL finishes from Line are available for Rise & Link, dependant on order quantity.





### Link Reef Edge Square Table Top

CB\_TSQ800 (\*B11, \*D41) Mat HPL, Reef Edge 800×800×22 mm

 $31.5 \times 31.5 \times 0.9$  in



### Link Reef Edge Round Table Top

CB\_TR0800 (\*B11, \*D41)

Mat HPL, Reef Edge

Dim 1130ø×22 mm 44.5ø×0.9 in

### Reef Edge Table Tops







Dark Marble



Our toughened glass tops are available in clear or grey glass.





### Link Glass Rectangle Table Top

CB\_TRE800 (\*50, \*20)

Dim 800×1600×22 mm  $31.5 \times 63 \times 0.9$  in



### Link Glass Square Table Top

CB\_TSQ800 (\*50, \*20)

Dim 800×800×22 mm  $31.5\times31.5\times0.9$  in

**MOQ** 5



### Link Glass Round Table Top

CB\_TR0800 (\*50, \*20)

Mat Glass

Dim 1130ø×22 mm

44.5ø×0.9 in

### Glass Table Tops







Denotes 'Gold' product
 CONFERENCE & EVENTS / LINK TABLE / 133

# **Link Table Legs**

With a slender elliptical leg profile and central folding mechanism, Link Table legs have been intelligently designed to demount quickly for easy storage while retaining an exceptional display front-of-house.



### Link Rectangle Medium Table Leg

CB\_LRE890B00

Mat Powder Coated Steel

Open

Dim 1600×800×880 mm 63×31.5×34.6 in

Folded

Dim 1782×42×880 mm

**MOQ** 10



### Link Square / Round Tall Table Leg

CB\_LSQ811B00

Mat Powder Coated Steel

Open

Dim 800×800×1080 mm 31.5×31.5×42.5 in

Folded

Dim 1131 × 42 × 1080 mm 44.5 × 1.7 × 42.5 in

**400** 10



### Link Square / Round Medium Table Leg

CB\_LSQ890B00

Mat Powder Coated Steel
Open

Dim 800×800×880 mm 31.5×31.5×34.6 in

Foldad

Dim 1131 × 42 × 880 mm 44.5 × 1.7 × 34.6 in

.... 10



### Link Square / Round Short Table Leg

CB\_LSQ874B00

Mat Powder Coated Steel

Open

Dim 800×800×720 mm 31.5×31.5×28.3 in

Folded

Dim  $1131 \times 42 \times 720 \text{ mm}$  $44.5 \times 1.7 \times 28.3 \text{ in}$ 

**10** 

### Legs



B00

# **Link Trolleys**



### Link Rectangle Trolley

CB\_SRE800B00

Mat Powder Coated Steel

Dim 2105×755×1185 mm 82.9×29.7×46.6 in

MOQ 1

Note Each Trolley can fit 6 tops and legs



### Link Square / Round Trolley

CB\_SSQ800B00

Mat Powder Coated Steel

1305×755×1185 mm 51.4×29.7×46.6 in

**MOQ** 1

Note Each Trolley can fit 6 tops and legs



# Rise Table

The Rise Table System has been intelligently engineered to support a responsive, modular display that is both beautiful and effortlessly assembled.

Rise features a universal locator system allowing folding legs and table tops to be used in any combination. Legs are available in natural, white-washed and stained black oak, and stainless or black steel.

Square, circular and rectangular tops come in wipe-clean glass, antimicrobial HPL with hard-wearing Reef edge or oak veneer.

136 / CONFERENCE & EVENTS / RISE TABLE

# Rise Table System

Using a universal locating system, the Rise Table System allows you to mix and match any top or legs to create the perfect solution for your buffet.

Select a size series (800 or 700), then select a shape and material for the top and finish by choosing a leg height (short, medium, tall) and a leg finish (stained wenge, painted black ash, and stainless or black steel).













138 / CONFERENCE & EVENTS / RISE TABLE • Denotes 'Gold

# Rise Reef Edge Table Tops

The aesthetic and longevity of the Rise System is ensured by the hard-wearing Reef edge, which offers the perfect solution for frequent set-up, breakdown, and back-of-house storage. Combined with laminate tops, Reef edges offer wipe-clean ease.

Our other HPL finishes from Line are available for Rise & Link, dependant on order quantity.





### Rise Reef Edge Rectangle Table Top

CB\_UT8140

Mat Érable Wenge HPL, Black Reef Edge

MOQ

CB\_UT81 (\*B11, \*B42, \*D45)

Mat HPL, Reef Edge

Dim 800×1600×25 mm 31.5×63×1 in

Note Fits: 800 products

CB\_UT71 (\*B11, \*B42, \*D45, \*40)

Mat HPL, Reef Edge

Dim  $700 \times 1400 \times 25 \text{ mm}$  $27.6 \times 65.1 \times 1 \text{ in}$ 

27.0

**MOQ** 10

Note Fits: 700 products



### Rise Reef Edge Square Table Top

CB\_UT8040

Mat Érable Wenge HPL, Black Reef Edge

**MOQ** 1

CB\_UT80 (\*B11, \*B42, \*D45)

Mat HPL, Reef Edge

**MOQ** 10

Dim 800×800×25 mm

31.5×31.5×1 in

Note Fits: 800 products

CB\_UT70 (\*B11, \*B42, \*D45, \*40)

Mat HPL, Reef Edge

 $\begin{array}{ccc} \textbf{Dim} & 700 \times 700 \times 25 \text{ mm} \\ & 27.6 \times 27.6 \times 1 \text{ in} \end{array}$ 

**MOQ** 10

Note Fits: 700 products



### Rise Reef Edge Round Table Top

CB\_UT83 (\*B11, \*B42, \*D45, \*40)

Mat HPL, Reef Edge

Dim 1130ø×25 mm 44ø×1 in

**moq** 10

Note Fits: 800 products

CB\_UT73 (\*B11, \*B42, \*D45, \*40)

Mat HPL, Reef Edge

Dim 990ø×25 mm 39ø×1 in

**MOQ** 10

Note Fits: 700 products

### Reef Edge Table Tops



B11 Tobacco + Black



**B42** Dark Marble +



**D45** White Marble +



**40** Érable Wenge + Black

Denotes 'Gold' product

# **Rise Veneer Table Tops**

Formed of layers of oak veneer and stained to a dark wengé with solid hardwood edging, veneer table tops form an elegant solution for the Rise System.





### Rise Veneer Rectangle Table Top

CB\_UT8101

Mat Venee

 $\begin{array}{cc} \textbf{Dim} & 800 \times 1600 \times 25 \text{ mm} \\ & 31.5 \times 63 \times 1 \text{ in} \end{array}$ 

моо

Note Fits: 800 products

CB\_UT7101

Mat Venee

Dim 700×1400×25 mm 27.6×55.1×1 in

MOQ 30

Note Fits: 700 products



CONFERENCE & EVENTS / RISE TABLE / 139

### Rise Veneer Square Table Top

CB\_UT8001

Mat Vene

Dim 800×800×25 mm

мод 30

Note Fits: 800 products

CB\_UT7001

Mat Vene

Dim 700×700×25 mm 27.6×27.6×1 in

мод 30

Note Fits: 700 products

# Rise Glass Table Tops

Toughened glass tops enhance the hard-wearing features of Rise. Available in clear, frosted, or grey glass.





### Rise Glass Rectangle Table Top

CB\_UT81 (\*50, \*30, \*20)

Mat Glass

Dim 800×1600×22 mm  $31.5 \times 63 \times 0.9$  in

Note Fits: 800 products

CB\_UT71 (\*50, \*30, \*20)

Mat Glass 700 × 1400 × 22 mm

27.5 × 55.1 × 0.9 in

Note Fits: 700 products



### Rise Glass Square Table Top

CB\_UT8020

Mat Clear Glass

**MOQ** 1

CB\_UT80 (\*50, \*30)

Mat Glass **моо** 5

Dim  $800 \times 800 \times 22 \text{ mm}$ 31.5 × 31.5 × 0.9 in

Note Fits: 800 products

CB\_UT70 (\*50, \*30, \*20)

Mat Glass

Dim 700×700×22 mm 27.5 × 27.6 × 0.9 in

Note Fits: 700 products



### Rise Glass Round Table Top

CB\_UT83 (\*50, \*30, \*20)

Mat Glass

Dim 1130ø×22 mm

**MOQ** 5

Note Fits: 800 products

CB\_UT73 (\*50, \*30, \*20)

Mat Glass

Dim 990ø×22 mm 39ø×0.9 in

**MOQ** 5

Note Fits: 700 products

### Glass Table Tops











# Rise Table Legs

Rise Table legs are available in three heights, with material options of stained wenge, painted black ash, and stainless or black steel.

Link trolleys are compatible with Rise system, see page 133 for options.



### Rise 800 Tall Table Leg

CB\_UL8401

Mat Stained Wenge

MOQ 1

CB\_UL8404

Mat Black Lacquered

**MOQ** 30

CB\_UL8410

Mat Stainless Steel

MOQ 1

CB\_UL8420

MOQ 30

Open

Dim 787×787×1090 mm 31×31×42.9 in

Dim 826×73/95×1090 mm  $32.5 \times 2.9 / 3.7 \times 42.9 \text{ in}$ 

Note Fits: 800 products



### Rise 800 Medium Table Leg

CB\_UL8201

Mat Stained Wenge

CB\_UL8204

Mat Black Lacquered **MOQ** 30

CB\_UL8210

Mat Stainless Steel

MOQ 1

CB\_UL8220

Mat Black Powder Coated Steel

**MOQ** 30 Open

Dim 787×787×890 mm

31×31×35 in Folded

Dim 826×73/95×890 mm

 $32.5\times2.9/3.7\times35$  in Note Fits: 800 products



### Rise 800 Short Table Leg

CB\_UL8101

Mat Stained Wenge

**MOQ** 1

CB\_UL8104

Mat Black Lacquered **MOQ** 30

CB\_UL8110

Mat Stainless Steel

MOQ 1

CB\_UL8120 Mat Black Powder Coated Steel

**моо** 30

Open Dim 787×787×690 mm  $31 \times 31 \times 27.2$  in

Folded

Dim 826×73/95×690 mm 32.5 × 2.9/3.7 × 27.2 in

Note Fits: 800 products



### Rise 700 Tall Table Leg

CB\_UL74 (\*01, \*04, \*10, \*20)

Mat See options below

Open

Dim 696×696×1090 mm 27.4 × 27.4 × 42.9 in

Folded

Dim 734×73/95×1090 mm 28.9 × 2.9/3.7 × 42.9 in

Note Fits: 700 products



### Rise 700 Medium Table Leg

CB\_UL72 (\*01, \*04, \*10, \*20)

Mat See options below Open

Dim 696×696×890 mm 27.4 × 27.4 × 35 in

Folded Dim 734×73/95×890 mm

28.9 × 2.9/3.7 × 35 in

Note Fits: 700 products



### Rise 700 Short Table Leg

CB\_UL71 (\*01, \*04, \*10, \*20)

Mat See options below Open

Dim 696×696×690 mm 27.4 × 27.4 × 27.2 in

Folded Dim 734×73/95×690 mm

Note Fits: 700 products

28.9 × 2.9/3.7 × 27.2 in

Legs





Black Lacquered



Stainless Steel









• Denotes 'Gold' product BEDROOM / TEA SERVICE / 145

# **Tea Service**

Simple, elegant hospitality tea and coffee presentation pieces in lavish materials.



### Walnut Three-Piece Luxury Tea Set

TA LTSFW

Mat Walnut

### Large Tray

Dim 427×292×25 mm 16.8×11.5×1 in

### Small Tray

Dim 280×162×25 mm 11×6.4×1 in

### Tea Caddy

Dim 280×77×87 mm 11×3×3.4 in

MOQ



### Large Walnut Tea Tray

TA\_LTSFW.1

Dim 427×292×25 mm 16.8×11.5×1 in

MOQ 1



### Small Walnut Tea Tray

TA\_LTSFW.2

Mat Walnut

Dim 280×162×25 mm 11×6.4×1 in

MOQ 1



Walnut Tea Caddy

TA\_LTSFW.3

Mat Walnut

Dim  $280 \times 77 \times 87 \text{ mm}$  $11 \times 3 \times 3.4 \text{ in}$ 

11×3×3.4 in **MoQ** 1

146 / BEDROOM / AMENITIES PRESENTATION BEDROOM / AMENITIES PRESENTATION / 147

# **Amenities Presentation**

Craster's select range of exquisite products for the bedroom and bathroom environment. Strong, durable materials mean these products can withstand moisture-rich environments.





### Walnut Tissue Box

AP\_364\_W •

Mat Walnut

Dim 132×132×137 mm 5.2×5.2×5.4 in

**MOQ** 1



### Faux Leather Tissue Box

AP\_367\_H

Mat Espresso Brown Faux Leather / Suede Inner Dim 138×138×140 mm

 $5.4 \times 5.4 \times 5.5$  in

**MOQ** 100



### Faux Leather Laundry Box

AP\_LB005

Mat Espresso Brown Faux Leather / Suede Inner Dim 380×300×130 mm

14.9×11.8×5.1 in **MOQ** 50

Note Customisable inserts available



### Walnut Cotton Holder

AP\_364\_Q

Mat Walnut

Dim 70×70×130 mm 2.8×2.8×5 in

**MOQ** 1



### Faux Leather Box

AP\_LB004

Mat Espresso Brown Faux Leather / Suede Inner

Dim 200×265×55 mm 7.8×10.4×2.2 in



### Faux Leather Waste Bin

AP\_367\_G

Mat Espresso Brown Faux Leather with Stainless Steel Rim and Removable Fire Resistant Metal Liner

Dim 209×209×257 mm 8.2×8.2×10.1 in

MOQ 25





### Stainless Steel Tissue Box

AP\_317\_J

 Mat
 Stainless Steel

 Dim
 122 × 122 × 135 mm

 4.8 × 4.8 × 5.3 in

MOQ 1



### Stainless Steel Soap Dish

AP\_317\_K

Mat Stainless Steel

Dim 100×60×20 mm 3.9×2.4×0.8 in

MOQ 1



### Stainless Steel Waste Bin with Lid

AP\_SS002

Mat Stainless Steel

Dim 175ø×220 mm 6.9ø×8.7 in

n 1

148 / BEDROOM / LUGGAGE RACKS BEDROOM / BINS AND STORAGE / 149 • Denotes 'Gold' product

# **Luggage Racks**

Luggage racks combine rigid construction and beautifully finished materials. The integrated backboard prevents luggage from damaging the walls.





### Stainless Steel Luggage Rack

SR\_LUGSSP

Mat Stainless Steel

Dim 520×430×460 mm 20.5×16.9×18.1



## Luggage Rack with Backboard

SR\_LUGBBLK

SR\_LUGBW Mat Walnut

SR\_LUGBO

Mat Oak

25.8 × 16.4 × 20.9 in

Note Materials available depending on order quantity



### Bedroom Luggage Rack

SR\_LUGBLK

SR\_LUGM

SR\_LUGO Mat Oak

SR\_LUGW Mat Walnut

Mat Mahogany

25.8 × 16.4 × 18.3 in

Note Materials available depending on order quantity

### **Materials and Colours**











# **Shaker Bins and Storage**

Made from fine Scandinavian Aeroply in the tradition of 19th century American Shaker community, the Shaker range adds a touch of luxury to the bedroom or bathroom.





### Shaker Conical Laundry Bin

SH\_LBCW

Mat Birch Stained Walnut

SH\_LB001

Mat Birch Stained Black

415ø×625 mm 16.3ø×24.6 in



### Shaker Large Luxury Waste Bin

SH\_LWBW

MOQ 1

SH\_LW003

Mat Birch Stained Black

Dim 325×247×305 mm 12.7×9.7×12 in



### Shaker Small Luxury Waste Bin

SH\_LW001

**MOQ** 60

SH\_LW002

Mat Birch Stained Black

Dim 240×180×225 mm 9.4 × 7.1 × 8.8 in

### **Materials and Colours**







# Recycle.



Craster design Studio is a team of experienced industrial designers and developers. We focus on product creation and space curation for the hospitality industry.

The studio is borne out of collaborations with key clients with the intent to create innovative and intelligent solutions. We derive our inspiration from the collaboration itself, the quality of materials, best practice design methodologies and achieving functional excellence.









# **Product Design**

### COMBINING CLIENT COLLABORATION & BESPOKE MANUFACTURING EXPERTISE

In the fast-evolving landscape of premium hospitality, the best brands compete to deliver truly unique guest experiences. We help our clients to navigate a dynamic hospitality market and differentiate themselves by creating products that deliver experiential moments that stand out.

Contact your Craster representative to discover more about bespoke product creation.



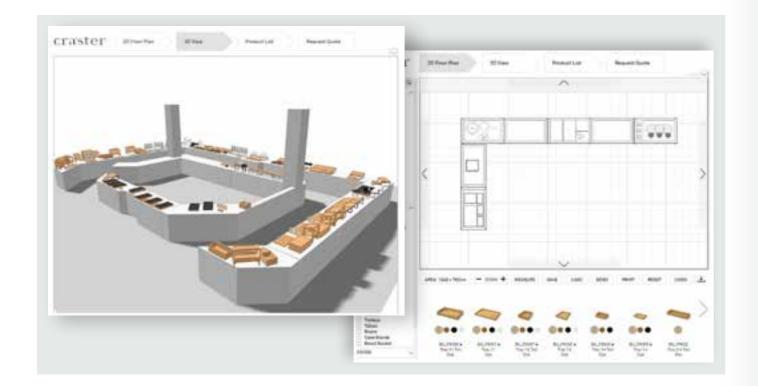
# **Space Curation**

INTRODUCING CRASTER PLAN VISUAL MERCHANDISER AND SPACE PLANNING SERVICE

The Craster PLAN tool offers the ability to curate Craster product in real time, with 2D and 3D interior layout tools to help you choreograph guest circulation and public spaces.

This tool is currently available for use through our sales team and offers easy set up and reconfiguration for F&B buffet displays. Conference and event space curation with furniture setup is also available.

Contact your Craster representative to discuss your project with PLAN.





# To discover more, visit us online or contact the team: info@craster.com

J. FAGAN HOSPITALITY REPRESENTATION MATTERS 1 267 987 8855 | 1 202 743 3071 JAMES@JFAGANHOSPITALITY.COM WWW.JFAGANHOSPITALITY.COM

### CRASTER LTD

Suite 218, Great Western Studios

Europe +44 (0) 203 004 4750 - USA +1 732 543 7862











# J. FAGAN HOSPITALITY

REPRESENTATION MATTERS
1 267 987 8855 | 1 202 743 3071

JAMES@JFAGANHOSPITALITY.COM

WWW.JFAGANHOSPITALITY.COM

Craster Ltd.
Great Western Studios
65 Alfred Road
London W2 5EU

(UK) +44 (0)203 004 4750 (USA) +1732 543 7862 info@craster.com www.craster.com

